DRAFT NISTIR 818	3 A
Volum Volum	e 1
Cybersecurity Framework Manufacturing Prof	file
Low Security Level Examp	ple
5 Implementations Guid	_
Volume 1 – General Implementation Guidan	
7	
8 Keith Stor	uffer
9 Timothy Zimmer	man
O CheeYee 7	Гang
1 Jeffrey Cicho	nski
Neeraj S	Shah
Wesley Down	nard
4	
5	
6	
This publication is available free of charge fr	
8 https://doi.org/10.6028/NIST.IR.8183A-1-0	draft
9	
0	



21 22	DF	RAFT NISTIR 8183A Volume 1
23		
24	Cybersecurity Framework Ma	nufacturing Profile
25	Low Secu	rity Level Example
		ementations Guide:
26	-	
27	volume 1 – General In	iplementation Guidance
28		
29	Keith Stouffer	Neeraj Shah
30	Timothy Zimmerman	Strativia, LLC
31	CheeYee Tang	Largo, Maryland
32	Intelligent Systems Division	
33	Engineering Laboratory	
34		W 1 D 1
35	Jeffrey Cichonski	Wesley Downard
36	Applied Cybersecurity Division	G2, Inc.
37	Information Technology Laboratory	Annapolis Junction, Maryland
38		
39		
40		
41	This publication	is available free of charge from:
42	https://doi.org/1	10.6028/NIST.IR.8183A-1-draft
43		
44		May 2019
45		·
46		OF
47		STATES OF AMERICA
48 49		U.S. Department of Commerce
50		Wilbur L. Ross, Jr., Secretary
51		2. 2.2.000, 0, 200701011
52		ational Institute of Standards and Technology
53	Walter Copan, NIST Director and Under Secretary	of Commerce for Standards and Technology

54 National Institute of Standards and Technology Internal Report 8183A, Volume 1 55 80 pages (May 2019) 56 57 This publication is available free of charge from: 58 https://doi.org/10.6028/NIST.IR.8183A-1-draft 59 Certain commercial entities, equipment, or materials may be identified in this document in order to describe an 60 experimental procedure or concept adequately. Such identification is not intended to imply recommendation or 61 endorsement by NIST, nor is it intended to imply that the entities, materials, or equipment are necessarily the best 62 available for the purpose. 63 There may be references in this publication to other publications currently under development by NIST in accordance 64 with its assigned statutory responsibilities. The information in this publication, including concepts and methodologies, 65 may be used by federal agencies even before the completion of such companion publications. Thus, until each 66 publication is completed, current requirements, guidelines, and procedures, where they exist, remain operative. For 67 planning and transition purposes, federal agencies may wish to closely follow the development of these new 68 publications by NIST. 69 Organizations are encouraged to review all draft publications during public comment periods and provide feedback to 70 NIST. Many NIST cybersecurity publications, other than the ones noted above, are available at 71 https://csrc.nist.gov/publications. 72

72 73

74

75

76

Public comment period: May 28, 2019through July 8, 2019

National Institute of Standards and Technology
Attn: Applied Cybersecurity Division, Information Technology Laboratory
100 Bureau Drive (Mail Stop 2000) Gaithersburg, MD 20899-2000
Email: CSF Manufacturing Profile Implementation@nist.gov

77 78 79

All comments are subject to release under the Freedom of Information Act (FOIA).

80	Abstract
81 82 83 84 85 86 87 88 89 90 91 92 93 94 95	This guide provides general implementation guidance (Volume 1) and example proof-of-concept solutions demonstrating how open-source and commercial off-the-shelf (COTS) products that are currently available today can be implemented in manufacturing environments to satisfy the requirements in the Cybersecurity Framework (CSF) Manufacturing Profile Low Security Level. Example proof-of-concept solutions with measured network, device, and operational performance impacts for a process-based manufacturing environment (Volume 2) and a discrete-based manufacturing environment (Volume 3) are included in the guide. Depending on factors like size, sophistication, risk tolerance, and threat landscape, manufacturers should make their own determinations about the breadth of the proof-of-concept solutions they may voluntarily implement. The CSF Manufacturing Profile can be used as a roadmap for managing cybersecurity risk for manufacturers and is aligned with manufacturing sector goals and industry best practices. The Manufacturing Profile provides a voluntary, risk-based approach for managing cybersecurity activities and cyber risk to manufacturing systems. The Manufacturing Profile is meant to compliment but not replace current cybersecurity standards and industry guidelines that the manufacturer is embracing.
96	
97	Keywords
98 99 100 101	Computer security; Cybersecurity Framework (CSF); distributed control systems (DCS); industrial control systems (ICS); information security; manufacturing; network security; programmable logic controllers (PLC); risk management; security controls; supervisory control and data acquisition (SCADA) systems.
102	Supplemental Content
103	Additional volumes of this publication include:
104 105 106	Draft NISTIR 8183A Volume 2, Cybersecurity Framework Manufacturing Profile Low Security Level Example Implementations Guide: Volume 2 – Process-based Manufacturing System Use Case. https://doi.org/10.6028/NIST.IR.8183A-2-draft
107 108 109	Draft NISTIR 8183A Volume 3, Cybersecurity Framework Manufacturing Profile Low Security Level Example Implementations Guide: Volume 3 – Discrete-based Manufacturing System Use Case. https://doi.org/10.6028/NIST.IR.8183A-3-draft

110	Acknowledgments
111 112 113 114 115 116	The authors gratefully acknowledge and appreciate the significant contributions from individuals and organizations in the public and private sectors, whose thoughtful and constructive comments improved the overall quality, thoroughness, and usefulness of this publication. A special acknowledgement to the members of the ISA99, Industrial Automation and Control Systems Security Committee and the Department of Homeland Security Industrial Control System Joint Working Group (ICSJWG) for their exceptional contributions to this publication.
117	Note to Reviewers
118 119 120 121	This guide does not describe the solution, but a possible solution. This is a draft guide. We seek feedback on its contents and welcome your input. Comments, suggestions, and success stories will improve subsequent versions of this guide. Please contribute your thoughts to CSF_Manufacturing_Profile_Implementation@nist.gov .
122	

123	Call for Patent Claims
124 125 126 127 128 129 130	This public review includes a call for information on essential patent claims (claims whose use would be required for compliance with the guidance or requirements in this Information Technology Laboratory (ITL) draft publication). Such guidance and/or requirements may be directly stated in this ITL Publication or by reference to another publication. This call also includes disclosure, where known, of the existence of pending U.S. or foreign patent applications relating to this ITL draft publication and of any relevant unexpired U.S. or foreign patents.
131 132 133	ITL may require from the patent holder, or a party authorized to make assurances on its behalf, in written or electronic form, either:
134 135 136	a) assurance in the form of a general disclaimer to the effect that such party does not hold and does not currently intend holding any essential patent claim(s); or
137 138 139 140	b) assurance that a license to such essential patent claim(s) will be made available to applicants desiring to utilize the license for the purpose of complying with the guidance or requirements in this ITL draft publication either:
141 142 143	i) under reasonable terms and conditions that are demonstrably free of any unfair discrimination; or
144 145 146	ii) without compensation and under reasonable terms and conditions that are demonstrably free of any unfair discrimination.
147 148 149 150 151 152	Such assurance shall indicate that the patent holder (or third party authorized to make assurances on its behalf) will include in any documents transferring ownership of patents subject to the assurance, provisions sufficient to ensure that the commitments in the assurance are binding on the transferee, and that the transferee will similarly include appropriate provisions in the event of future transfers with the goal of binding each successor-in-interest.
152 153 154 155	The assurance shall also indicate that it is intended to be binding on successors-in-interest regardless of whether such provisions are included in the relevant transfer documents.
156	Such statements should be addressed to: <u>CSF Manufacturing Profile Implementation@nist.gov</u>

Tal	hl	6	nf	F (\Box	on	te.	nts	

159	Ex	ecutive Summary	. vii
160	1.	Introduction	1
161 162 163		1.1 Purpose and Scope1.2 Audience1.3 Document Structure	2
164	2.	Overview of Manufacturing Systems	3
165	3.	CSF Manufacturing Profile Overview	4
166	4.	CSF Manufacturing Profile Implementation Approach	5
167	5.	Policy/Procedural Capabilities Overview	7
168 169 170 171 172 173		5.1 Security Program Document	7 7 7 8
174	6.	Technical Capabilities Overview	9
175 176 177 178 179 180		 6.1 Hardware Inventory Management	9 . 10 . 10 . 11 . 12
182 183 184 185		6.8 Configuration Backups	. 13 . 13 . 14
186 187 188 189		6.12 Network Boundary Protection 6.13 Secure Remote Access 6.14 Managed Network Interfaces 6.15 Map Data Flows	. 15 . 15 . 16
190 191 192 193		6.16 Time Synchronization	. 17 . 18 . 18
194 195 196 197		6.20 Risk Assessment	. 19 . 20 . 20

NISTIR 8183A Vol. 1 (DRAFT)

198		6.24	Network Monitoring	21
199			System Use Monitoring	
200			6 Maintenance Tracking	
201		6.27	Physical Access Control	23
202		6.28	Physical Access Monitoring	23
203		6.29	Ports and Services Lockdown	24
204) Media Protection	
205			Encryption	
206			2 Data Loss Prevention	
207			Media Sanitization	
208			Event Logging	
209		6.35	Forensics	27
210	7.	Capa	abilities Mapping to Manufacturing Profile	29
211	8.	Labo	oratory Environment Overview	59
212		8.1	Process-based Manufacturing System	60
213		8.2	Discrete-based Manufacturing System	
214				
215	Ар	pendi	x A - Acronyms and Abbreviations	66
216	Ар	pendi	x B - Glossary	67
217	۸			70
	Ap	pendi	x C - References	70

Executive Summary

219

248

220 This guide provides general implementation guidance (Volume 1) and example proof-of-concept 221 solutions demonstrating how open-source and commercial off-the-shelf (COTS) products that are 222 currently available today can be implemented in manufacturing environments to satisfy the 223 requirements in the Cybersecurity Framework (CSF) Manufacturing Profile [8] Low Security 224 Level. Example proof-of-concept solutions with measured network, device, and operational 225 performance impacts for a process-based manufacturing environment (Volume 2) and a discrete-226 based manufacturing environment (Volume 3) are included in the guide. Depending on factors 227 like size, sophistication, risk tolerance, and threat landscape, manufacturers should make their 228 own determinations about the breadth of the proof-of-concept solutions they may voluntarily 229 implement. 230 The CSF Manufacturing Profile can be used as a roadmap for managing cybersecurity risk for 231 manufacturers and is aligned with manufacturing sector goals and industry best practices. The Manufacturing Profile provides a voluntary, risk-based approach for managing cybersecurity 232 233 activities and cyber risk to manufacturing systems. The Manufacturing Profile is meant to 234 compliment but not replace current cybersecurity standards and industry guidelines that the 235 manufacturer is embracing. 236 The CSF Manufacturing Profile focuses on desired cybersecurity outcomes and can be used as a 237 roadmap to identify opportunities for improving the current cybersecurity posture of the 238 manufacturing system. The Manufacturing Profile provides a prioritization of security activities 239 to meet specific business/mission goals. Relevant and actionable security practices that can be 240 implemented to support key business/mission goals are then identified. 241 While the proof-of-concept solutions in this guide used a suite of commercial products, this 242 guide does not endorse these particular products, nor does it guarantee compliance with any 243 regulatory initiatives. Your organization's information security experts should identify the 244 products that will best integrate with your existing tools and manufacturing system 245 infrastructure. Your organization may voluntarily adopt these solutions or one that adheres to 246 these guidelines in whole, or you can use this guide as a starting point for tailoring and 247 implementing parts of a solution. This guide does not describe regulations or mandatory

practices, nor does it carry any statutory authority.

249 1. Introduction

- 250 The Executive Order 13636, "Improving Critical Infrastructure Cybersecurity," [1] directed the
- development of the voluntary Cybersecurity Framework that provides a prioritized, flexible,
- repeatable, performance-based, and cost-effective approach to manage cybersecurity risk [1] for
- those processes, information, and systems directly involved in the delivery of critical
- 254 infrastructure services.
- 255 The Cybersecurity Framework is a voluntary risk-based assemblage of industry standards and
- best practices designed to help organizations manage cybersecurity risks [2]. The Framework,
- created through collaboration between government and the private sector, uses a common
- language to address and manage cybersecurity risk in a cost-effective way based on business
- 259 needs without imposing additional regulatory requirements.
- 260 To address the needs of manufactures, a Manufacturing Profile [8] of the Cybersecurity
- Framework was developed, through collaboration between government and the private sector, to
- be an actionable approach for implementing cybersecurity controls into a manufacturing system
- and its environment. The Profile defines specific cybersecurity activities and outcomes for the
- protection of the manufacturing system, its components, facility, and environment. Through use
- of the Profile, the manufacturer can align cybersecurity activities with business requirements,
- risk tolerances, and resources. The Profile provides a manufacturing sector-specific approach to
- 267 cybersecurity from standards, guidelines, and industry best practices.

1.1 Purpose and Scope

- Many small and medium sized manufacturers have expressed that they are challenged in
- implementing a standards-based cybersecurity program. This guide provides example proof-of-
- 271 concept solutions demonstrating how open-source and commercial off-the-shelf (COTS)
- 272 products that are available today can be implemented in manufacturing environments to satisfy
- the requirements in the Cybersecurity Framework (CSF) Manufacturing Profile Low Security
- 274 Level. Example proof-of-concept solutions with measured network, device, and operational
- 275 performance impacts for a process-based manufacturing environment (Volume 2) and a discrete-
- based manufacturing environment (Volume 3) are included in the guide. Depending on factors
- like size, sophistication, risk tolerance, and threat landscape, manufacturers should make their
- own determinations about the breadth of the proof-of-concept solutions they may voluntarily
- implement. The CSF Manufacturing Profile can be used as a roadmap for managing
- 280 cybersecurity risk for manufacturers and is aligned with manufacturing sector goals and industry
- best practices. The Manufacturing Profile provides a voluntary, risk-based approach for
- managing cybersecurity activities and cyber risk to manufacturing systems. The Manufacturing
- 283 Profile is meant to enhance but not replace current cybersecurity standards and industry
- 284 guidelines that the manufacturer is embracing.
- 285 While the proof-of-concept solutions in this guide used a suite of commercial products, this
- 286 guide does not endorse these particular products, nor does it guarantee compliance with any
- 287 regulatory initiatives. Your organization's information security experts should identify the
- 288 products that will best integrate with your existing tools and manufacturing system
- 289 infrastructure. Organizations may voluntarily adopt these solutions or one that adheres to these
- 290 guidelines in whole, or can use this guide as a starting point for tailoring and implementing parts

- of a solution. This guide does not describe regulations or mandatory practices, nor does it carry
- any statutory authority.
- 293 This project is guided by the following assumptions: The solutions were developed in a lab
- environment. The environment is based on a typical small manufacture's environment. The
- 295 environment does not reflect the complexity of a production environment. An organization can
- access the skills and resources required to implement a manufacturing cybersecurity solution.

297 **1.2** Audience

- 298 This document covers details specific to manufacturing systems. Readers of this document
- should be acquainted with operational technology, general computer security concepts, and
- 300 communication protocols such as those used in networking. The intended audience is varied and
- includes the following:

302

303

304

305

306 307

308 309

310 311

312

316

319

320

321

322

323

- Control engineers, integrators, and architects who design or implement secure manufacturing systems.
 - System administrators, engineers, and other information technology (IT) professionals who administer, patch, or secure manufacturing systems.
- Managers who are responsible for manufacturing systems.
 - Senior management who are trying to understand implications and consequences as they justify and implement a manufacturing systems cybersecurity program to help mitigate impacts to business functionality.
 - Researchers, academic institutions and analysts who are trying to understand the unique security needs of manufacturing systems.

1.3 Document Structure

- The remainder of Volume 1 is divided into the following major sections:
- Section 2 provides an overview of manufacturing systems.
- Section 3 provides an overview of the CSF Manufacturing Profile
 - Section 4 discusses the project's CSF Manufacturing Profile implementation approach.
- Section 5 provides an overview of the policy/procedures documents needed to meet the requirements specified in CSF Manufacturing Profile Low Security Level.
 - Section 6 provides of the technical capabilities needed to meet the requirements specified in CSF Manufacturing Profile Low Security Level.
 - Section 7 examines potential solutions that can address the requirements specified in each Subcategory
 - Section 8 provides an overview of the laboratory environment used for implementations
- Appendix A provides a list of acronyms and abbreviations used in this document.
- Appendix B provides a glossary of terms used in this document.
- Appendix C provides a list of references used in the development of this document.
- Volume 2 of this guide provides a proof-of-concept CSF Manufacturing Profile Low Security
- 328 Level implementation for a process-based manufacturing system.
- Volume 3 of this guide provides a proof-of-concept CSF Manufacturing Profile Low Security
- 330 Level implementation for a discrete-based manufacturing system.

354

355356

357

358

Overview of Manufacturing Systems 331 332 Manufacturing is a large and diverse industrial sector. Manufacturing industries can be 333 categorized as either process-based, discrete-based, or a combination of both [3]. 334 *Process-based* manufacturing industries typically utilize two main process types: 335 • Continuous Manufacturing Processes. These processes run continuously, often with 336 phases to make different grades of a product. Typical continuous manufacturing 337 processes include fuel or steam flow in a power plant, petroleum in a refinery, and 338 distillation in a chemical plant. Batch Manufacturing Processes. These processes have distinct processing steps, 339 340 conducted on a quantity of material. There is a distinct start and end to a batch process 341 with the possibility of brief steady state operations during intermediate steps. Typical 342 batch manufacturing processes include food, beverage, and biotech manufacturing. 343 Discrete-based manufacturing industries typically conduct a series of operations on a product to 344 create the distinct end product. Electronic and mechanical parts assembly and parts machining 345 are typical examples of this type of industry. Both process-based and discrete-based industries 346 utilize similar types of control systems, sensors, and networks. Some facilities are a hybrid of 347 discrete and process-based manufacturing. 348 Manufacturing industries are usually located within a confined factory or plant-centric area. 349 Communications in manufacturing industries are typically performed using fieldbus and local 350 area network (LAN) technologies that are reliable and high speed. Wireless networking 351 technologies are gaining popularity in manufacturing industries. Fieldbus includes, for example, 352 DeviceNet, Modbus, and Controller Area Network (CAN) bus.

The Manufacturing sector of the critical infrastructure community includes public and private

technology, communication, and the interconnectivity of ICS and IT has changed and expanded

the potential vulnerabilities and increased potential risk to manufacturing system operations.

owners and operators, along with other entities operating in the manufacturing domain. Members of the distinct critical infrastructure sector perform functions that are supported by

industrial control systems (ICS) and by information technology (IT). This reliance on

359 3. CSF Manufacturing Profile Overview

360	The Manufacturing Profile [8] was developed to be an actionable approach for implementing
361	cybersecurity controls into a manufacturing system and its environment. The specific statements
362	in the subcategories in Section 7 of the Manufacturing Profile were derived from the security
363	controls of the NIST SP 800-53 Rev.4 [4], and are customized to the manufacturing domain
364	using relevant informative references. The general informative references of ISA/IEC 62443 [5]
365	from the Framework are also listed in the References column. COBIT 5 is sourced for
366	subcategories that have no corresponding 800-53 references. Additional input came from NIST
367	SP 800-82, Rev. 2, both in section 6.2 (Guidance on the Application of Security Controls to ICS)
368	and in Appendix G (ICS Overlay) [3]. For informative references to an entire control family, or
369	set of controls (such as subcategory ID.GV-1's informative reference to all "policy and
370	procedures" controls), the approach took a holistic view of the controls comprising the
371	family/set.
372	The Manufacturing Profile expresses tailored values for cybersecurity controls for the
373	manufacturing system environment. These represent the application of the Categories and
374	Subcategories from the Framework based on domain-specific relevance, business drivers, risk
375	assessment, and the manufacturer's priorities. Users of the Profile can also add Categories and
376	Subcategories as needed to address unique and specific risks.

4. CSF Manufacturing Profile Implementation Approach

Meeting the Manufacturing Profile subcategory requirements can be accomplished by developing and implementing policies and procedures and/or implementing technical solutions, depending on the particular subcategory language.

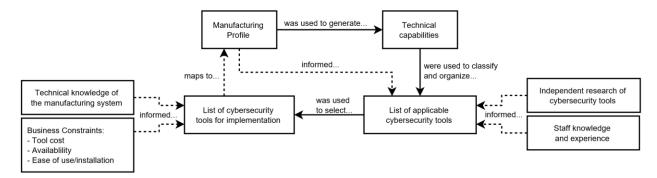


Figure 4-1. Approach used for identifying, planning and implementing technical cybersecurity capabilities

Figure 4-1 provides a visual representation of the approach used for identifying, planning and implementing technical cybersecurity capabilities as well as identifying the complementing cybersecurity processes and procedures. 'NISTIR 8183 Cybersecurity Framework Manufacturing Profile' was the principal resource describing the cybersecurity outcomes desired in both of NIST's manufacturing test bed scenarios. The outcomes described in NISTIR 8183 are grounded by and cross referenced with prescriptive cybersecurity controls from standards relevant to the industrial control system owners and operators.

The initial step of this planning process was focused on gaining an understanding of what cybersecurity related tools, configurations, and best practices are required to achieve the specific outcomes or profile subcategories. The profile subcategories and specific language provided by mapped cybersecurity controls provided insight into classifications of technical capabilities needed to be implemented in the test bed environments. From these high-level classifications of capabilities, NIST researchers identified and built a list of commercial products and open source tools that fit into each of these classifications. The list of solutions was then used to inform implementation planning and specific solutions, tools, and products were selected for implementation in the testbed environment. The selection of these technologies for implementation was informed by; technical knowledge of the test bed, solution cost, availability, maturity, level of expertise required for implementation and management, and the lab IT administrator's expertise.

The mapping of technical solutions to profile subcategories in most cases did not provide exact one to one coverage for achieving a profile subcategory outcome. In most scenarios, during the planning process there was a realization that implementing one technical capability might only satisfy portions of multiple subcategories and in some scenarios implementation of multiple technical capabilities were required in order to achieve the outcome described by a profile subcategory. Some profile subcategories required the implementation of a technical capability complemented by the addition of a cybersecurity policy or procedure. While this mapping adds complexity to the planning process it enables system owners to gain an understanding of what

- 410 technical solutions will enable them to achieve the most subcategory outcomes. Priorities can be
- assigned based the specific mission and business objectives of the organization.
- 412 An overview of the cybersecurity policy and procedures is provided in the six documents
- provided in Section 5.
- 414 An overview of technical capabilities is provided in Section 6.

415 5. Policy/Procedural Capabilities Overview

- 416 For the implementation of these two use cases, 6 policy and procedural documents were
- 417 produced for each:

418 **5.1** Security Program Document

- The Information Security Program document establishes guidelines and principles for initiating,
- 420 implementing, maintaining, and improving information security management of the
- 421 Organization. It is a documented set of the organization's security policies, procedures,
- 422 guidelines and standards. The program is intended to protect the confidentiality, integrity and
- 423 availability of information resources.

5.2 Security Policy Document

- The Security Policy document defines the security requirements for the proper and secure use of
- 426 the Information Technology services in the organization. Its goal is to protect the organization
- and its users to the maximum extent possible against security threats that could jeopardize their
- integrity, privacy, reputation, and business outcomes.

429 **5.3 Standard Operating Procedures Document**

- The Standard Operating Procedures document contains step-by-step instructions to allow
- organization's employees carry out routine operations. Employees should complete them in the
- exact same way every time so that the business can remain consistent. Standard operating
- procedures help maintain safety and efficiency for production, operations, legal and financial
- 434 departments.

424

435 **5.4** Risk Management Document

- 436 The Risk Management document defines how risks associated with the organization will be
- identified, analyzed, and managed. It outlines the Risk Management approach for the
- 438 organization. In addition, it provides standard terminology, clear roles and responsibilities and
- details of risk management process. This document can be used by the management to
- 440 understand risks, estimate impacts, and define responses to issues. It is designed to guide the
- project team and stakeholders.

5.5 Incident Response Plan Document

- The Incident Response Plan document describes the plan for responding to information security
- incidents within an organization. It defines the roles and responsibilities of participants,
- characterization of incidents, relationships to other policies and procedures, and reporting
- requirements. The purpose of this plan is to detect and react to security incidents, determine their
- scope and risk, respond appropriately to the incident, communicate the results and risk to all
- stakeholders, and reduce the likelihood of the incident from reoccurring

449

442

451 **5.6** Incident Recovery Plan Document

- The Incident Recovery Plan is designed to ensure the continuation of vital business processes in
- 453 the event that information security incident occurs. Its purpose is to inventory all of the
- infrastructure and capture information relevant to the organization's ability to recover its IT/OT
- 455 environment from a cybersecurity incident.

- This plan has been developed to accomplish the following objectives:
- Limit the magnitude of any loss by minimizing the duration of a critical application service interruption.
- Assess damage, repair the damage, and activate the repaired computer center.
- Manage the recovery operation in an organized and effective manner.
- Prepare technology personnel to respond effectively in incident recovery situations.

463 6. Technical Capabilities Overview

- This section discusses the technical capabilities identified by the team necessary to meet the CSF
- 465 Manufacturing Profile language. For each technical capability, an overview of the capability is
- provided, the security benefits of implementing the capability is listed, any potential system
- impacts the capability could have on the manufacturing system are discussed, and the CSF
- 468 Manufacturing Profile subcategories that are addressed when the capability is implemented are
- 469 listed.

6.1 Hardware Inventory Management

- 471 A technical capability enabling a manufacturer to track computing and network devices within
- 472 the manufacturing system, including device details and location information.

473 474

470

6.1.1 Security Benefit

- 475 Hardware inventory management tools are used to track physical computing and network
- devices within the manufacturing system, detect new or unauthorized devices, detect the removal
- of devices, and track specific devices details. Having a complete inventory of what computing
- and network devices exist in an environment will facilitate a comprehensive deployment of
- 479 cybersecurity protections.

480 **6.1.2 Potential System Impacts**

- Hardware inventory management tools that use active scanning can potentially impact the
- 482 manufacturing system. Care must be taken before using these tools to identify manufacturing
- system devices on an operational system. Impacts could be due to the nature of the information
- or the volume of network traffic. Consider using hardware inventory tools that use active
- scanning during planned downtime.

6.1.3 Manufacturing Profile Subcategories

487 ID.AM-1, PR.DS-3, DE.CM-7

488 489 490

486

6.2 Software and Firmware Inventory Management

- 491 Software and firmware inventory management tools are used to track software and firmware
- installed within the manufacturing system computing and network devices, including
- 493 identification, version numbers, and location information.

494 **6.2.1 Security Benefit**

- Software and firmware inventory management tools enable a manufacturer to track installed
- software and firmware on systems within the manufacturing system, detect new or unauthorized
- 497 software, track software versions, and facilitate the remote removal of software. Some software
- inventory tools also allow the tool to extend its scanning into the system itself (i.e. scan system
- 499 peripherals, installed RAM and processors, and network configurations).

500	6.2.2 Potential System Impacts
501	Software and firmware inventory management tools that use active scanning can potentially
502 503 504 505	impact the manufacturing system. Care must be taken before using these tools on an operational system. Impacts could be due to the nature of the information or the volume of network traffic. Consider using software and firmware inventory management tools that use active scanning during planned downtime.
506	6.2.3 Manufacturing Profile Subcategories
507 508 509	ID.AM-2, PR.DS-3, DE.CM-7
510	6.3 Systems Development Lifecycle Management
511 512 513 514	Systems development lifecycle management tools enable a manufacturer to track the scope of activities associated with hardware and software components of the manufacturing system, encompassing each component's initiation, development and acquisition, implementation, operation and maintenance, and its ultimate decommissioning and disposal.
515	6.3.1 Security Benefit
516	Documenting hardware and software from the point or purchase/installed until it's been
517	removed/decommissioned. During the SDL process new updates like firmware, bios, driver,
518	software updates, and patches have been applied. Knowing this information through the SDL
519	ensure better protection against known and unknown vulnerabilities and what systems and
520 521	software require updating.
522	6.3.2 Potential System Impacts
523	Systems development lifecycle management tools should not impact the manufacturing system,
524	as they are not typically installed or operated on the manufacturing system.
525	6.3.3 Manufacturing Profile Subcategories
526	PR.DS-3, PR.IP-1, PR.IP-2, PR.IP-6, DE.CM-7
527	
528	6.4 Network Architecture Documentation
529	Network architecture documentation tools enable a manufacturer to identify, document, and
530531	diagram the interconnections between networked manufacturing system devices, corporate networks, and other external network connections.
532	6.4.1 Security Benefit
533	Detailed documentation of the manufacturing environment's network devices and
534	interconnections is an important component of the manufacturing profiles identify stage. Similar
535	to other inventory activities, a comprehensive understanding of the interconnections within the

536 537 538	environment is critical for the success deployment of cybersecurity controls. This information is equally important for effective monitoring.				
539	6.4.2 Potential System Impacts				
540 541 542 543 544 545 546	Network architecture documentation tools that use automated topology discovery technologies can potentially impact the manufacturing system. Care must be taken before using these tools on an operational system. Impacts could be due to the nature of the information or the volume of network traffic. Consider using network architecture documentation tools that use automated topology discovery technologies during planned downtime. Physical inspections of network connections could be used to document the network architecture, especially if the network is not large or complicated.				
547	6.4.3 Manufacturing Profile Subcategories				
548 549 550	ID.AM-3, ID.AM-4				
551	6.5 Configuration Management				
552 553 554 555	Configuration management tools enable a manufacturer to establish and maintain the integrity of manufacturing system hardware and software components by control of processes for initializing, changing, monitoring, and auditing the configurations of the components throughout the system development life cycle.				
556	6.5.1 Security Benefit				
557 558 559 560 561 562	Configuration management helps ensure that systems are deployed in a secure consistent state and maintain this state throughout their lifetime. It reduces the risk of outages and security breaches through improved visibility and tracking changes to the system. In addition, it results in an improved experience for staff by detecting & correcting improper configurations that could negatively impact performance or security.				
563	6.5.2 Potential System Impacts				
564 565 566 567 568	Configuration management tools can potentially impact the manufacturing system. These tools transfer numerous different types of data over the manufacturing system network, as well as potentially large amounts of data. These tools may also impact manufacturing system operations by attempting to change configurations or manipulating active files within devices.				
569	6.5.3 Manufacturing Profile Subcategories				
570 571 572	ID.AM-3, ID.AM-4, PR.IP-1, PR.IP-4, PR.MA-1				

573 **6.6 Baseline Establishment**

- Baseline establishment tools enable a manufacturer to support the management of baseline
- 575 configurations of the manufacturing system. The tools track information about the manufacturing
- 576 system components (e.g. software license information, software version numbers, HMI and other
- 577 ICS component applications, software, operating systems), current version numbers and patch
- information on operating systems and applications; and configuration settings/parameters),
- network topology, and the logical placement of those components within the system architecture.

580 **6.6.1 Security Benefit**

- The use of baselines is one of the methods used for implementing configuration management in
- an automated way. When systems are deployed in a secure state with a secure baseline, they are
- much more likely to be resistant to cybersecurity threats. Baselining results in efficient change
- management and improves ability to recover quickly from an outage or cybersecurity incident.

585 586

6.6.2 Potential System Impacts

- Baseline establishment tools that use active scanning can potentially impact the manufacturing
- 588 system. Care must be taken before using these tools on an operational system. Impacts could be
- due to the nature of the information or the volume of network traffic. Consider using baseline
- establishment tools hardware that use active scanning during planned downtime.

591 6.6.3 Manufacturing Profile Subcategories

592 ID.AM-3, PR.IP-1, DE.AE-1, DE-CM-7

593594

595 **6.7 Change Control**

- 596 Change control tools enable a manufacturer to document, track, and coordinate changes to
- manufacturing system hardware and software components.

598 **6.7.1 Security Benefit**

- 599 Changes often create unintended side effects that can cause outages or interruptions in operation.
- Many outages can be prevented with effective configuration and change control programs.
- 601 Change control process ensures that changes are documented and appropriate personnel review
- and approve of changes.

603 604

6.7.2 Potential System Impacts

- The creation, modification, and storage of change control documentation and procedures does
- not have the ability to impact the manufacturing system.

607 6.7.3 Manufacturing Profile Subcategories

608 PR.IP-1, PR.IP-3, PR.MA-1, DE.CM-7

609 6.8 Configuration Backups

- 610 Configuration backup tools enable a manufacturer to gather and archive configuration settings
- from hardware and software components within the manufacturing system, typically in a data
- format specified by the component OEM.

613 **6.8.1 Security Benefit**

- 614 Configuration backups allow the manufacturer to restore device configuration settings from
- a known good state from a specific point in time. This is useful for quick recovery to an
- operational state when incidents occur.

617 618

6.8.2 Potential System Impacts

- Backup tools and methods used to obtain configuration backups can potentially impact the
- manufacturing system as they could utilize excessive processing power or network bandwidth,
- and sometimes require physical access to the device. Configuration backups should be planned
- around scheduled downtime if possible.

623 6.8.3 Manufacturing Profile Subcategories

624 PR.IP-1, PR.IP-4

625 626

627

635

6.9 Data Backup

- Data backup tools enable a manufacturer to collect and store files and programs from the
- manufacturing system to facilitate recovery after an incident.

630 **6.9.1 Security Benefit**

- Data backups allow data to be restored from an earlier point in time to help organizations recover
- from incidents. These backups are an added layer of assurance in the case of a ransomware like
- 633 incident, ensuring critical data is backed up and stored offline. In addition, data recovered from
- backups can also be leveraged for forensic investigations.

6.9.2 Potential System Impacts

- Backup tools and methods used to obtain data backups can potentially impact the manufacturing
- 637 system as they could utilize excessive processing power or network bandwidth, and sometimes
- require physical access to the device. Remote backups typically require a software agent to be
- installed on the device. If possible, software agents should be configured to use the minimum
- amount of processing power required for proper operation. Network-based data backups should
- be configured to use the minimum amount of network bandwidth required for proper operation.
- Data backups should be planned around scheduled downtime if possible.

643 6.9.3 Manufacturing Profile Subcategories

644 PR.IP-4

646	6.10 Data Replication
647 648	Data replication tools enable a manufacturer copy and transfer backup data to a physical location external to the manufacturing system.
649	6.10.1 Security Benefit
650 651 652 653	Data Replication lets organizations stores their data in multiple locations, providing physical separation and offline storage locations increases assurance to the data's integrity. This can be accomplished via encryption tools that are used at both the hardware and software level thereby providing guarantee to organizations that their data is safe from unauthorized access.
654 655	Replicating data to an offsite location makes your data disaster proof in the event of fire, flood or other natural or man-made disasters
656	6.10.2 Potential System Impacts
657 658	The duplication of data and configuration backups should not impact the manufacturing system as this operation is typically performed outside of the manufacturing system.
659	6.10.3 Manufacturing Profile Subcategories
660 661 662 663	PR.IP-4 6.11 Network Segmentation and Segregation
003	0.11 Network degineritation and degregation
664 665 666 667	Network segmentation and segregation solutions enable a manufacturer to separate the manufacturing system network from other networks (e.g., corporate networks, guest networks), segment the internal manufacturing system network into smaller networks, and control the communication between specific hosts and services.
668	6.11.1 Security Benefit
669 670 671 672 673 674	Network traffic can be isolated to limit access between different network segments and systems hosting sensitive data can be isolated. Properly segmenting a network provides increased access control, making it easier for IT administrators to restrict and monitor user access to systems. This exercise also allows for improved performance because broadcast domain traffic is minimized as number of systems are reduced on the same network segment, in turn reducing overall bandwidth usage.
675	6.11.2 Potential System Impacts
676 677 678 679	Network segmentation and segregation can potentially impact the manufacturing system. Care must be taken when planning and deploying network segmentation and segregation. Increased network latency may occur, depending on the topology, hardware, and configuration of network devices.

680	6.11.3 Manufacturing Profile Subcategories
681 682 683	PR.AC-5
684	6.12 Network Boundary Protection
685	Network boundary protection solutions enable a manufacturer to restrict data communication
686	traffic to and from manufacturing system network(s). Network boundary protection capabilities
687 688	include, but are not limited to, the use of firewalls, demilitarized zones (DMZ), and intrusion detection and prevention systems.
689	6.12.1 Security Benefit
690 691 692 693	Firewalls allow organizations to segment their networks, restricting access to only allowed connections. These devices monitor & log traffic accessing or attempting to access your network this functionality provides forensic data that can be critical for response and recovery activities. More advanced firewalls, commonly called Next Generation Firewalls (NGFW), include
694	antivirus and malware protection with datasets continuously upgraded to detect new threats.
695 606	These NGFWs can provide other advanced security protections such as intrusion detection, deep
696 697	packet inspections, VPN services, and denial of service protection. The physical and logical isolation characteristics of a DMZ are important because it enables access only to designated
698	servers and information stored within the isolated DMZ with no visibility directly into your
699	sensitive manufacturing network. Having a DMZ network reduces and controls access to those
700	internal systems from outside of the organization. Intrusion detection and prevention systems can
701	monitor, detect, analyze, and prevent unauthorized network or system access.
702	6.12.2 Potential System Impacts
703 704 705 706 707	Network boundary protections can potentially impact the manufacturing system. Care must be taken when planning and deploying network boundary protections. Increased network latency may be caused by in-line boundary protection devices (e.g., firewalls), especially if the capabilities of the device and network do not match (e.g., a 100 Mbps Ethernet device on a 1 Gbps network).
708	6.12.3 Manufacturing Profile Subcategories
709 710 711	PR.AC-5, PR.PT-4, DE.CM-1
712	6.13 Secure Remote Access
713 714 715	Secure remote access solutions enable a manufacturer to establish secure communications channels through which information can be transmitted over untrusted networks, including public networks such as the Internet.

6.13.1 Security Benefit

- Establishing these secure communications channels or encrypted tunnels allows a manufacturer
- 718 to grant access to sensitive components in the manufacturing system for outside entities that can
- be used for activities including vendor upgrades, technical support, and remote employee
- access. When accessing the manufacturing system through a secure channel like a Virtual Private
- Network (VPN), data is encrypted and protected from a potential malicious actor.

722

- More advanced implementations of this capability might use SSL based VPNs that perform
- security health checks on remote access devices, ensuring infected machines are not accessing
- 725 critical system components.

726 727

6.13.2 Potential System Impacts

- Secure remote access solutions can potentially impact the manufacturing system. Care must be
- taken if remote access is permitted while the manufacturing system is operational. Activities
- performed over a remote access connection may generate excessive network traffic. Remote
- access for maintenance activities should be planned around scheduled downtime.

732 6.13.3 Manufacturing Profile Subcategories

733 PR.AC-5, PR.MA-2, DE.CM-1

734735736

6.14 Managed Network Interfaces

- Managed network interface solutions enable a manufacturer to control connections and
- information transmitted and received through individual physical ports on a network device.

739 740

6.14.1 Security Benefit

- Managed network interfaces provide control over what is connected to a specific network and is
- critical to ensure unauthorized devices cannot be easily added to a network. When an
- unauthorized device is plugged into the network interface the managed interface will not send
- traffic until the port has been configured. Managed interfaces help ensure only identified
- devices can send traffic over a network.

746 747

6.14.2 Potential System Impacts

- Managed network interface solutions can potentially impact the manufacturing system. Managed
- network interfaces can increase complexity during maintenance activities (e.g., upgrading
- network-based components, connecting maintenance computers to a local network).

751 6.14.3 Manufacturing Profile Subcategories

- 752 PR.AC-5
- 753
- 754

755 **6.15 Map Data Flows**

- Data flow diagrams enable a manufacturer to understand the flow of data between networked
- 757 components of the manufacturing system.

758 759

- 6.15.1 Security Benefit
- 760 Documenting data flows enables organizations to understand expected behavior of their
- networks. This understanding of how devices communicate assist with troubleshooting as well as
- response and recovery activities. This information can be leveraged during forensic activities or
- used for analysis to identify anomalies.

764 765

- 6.15.2 Potential System Impacts
- Data flow mapping tools that use active scanning or require network monitoring tools, such as
- network probes, can potentially impact the manufacturing system. Care must be taken before
- using these tools to identify data flows on an operational system. Impacts could be due to the
- nature of the information, the volume of network traffic, or momentary disconnection of
- manufacturing system components from the network. Consider using data flow mapping tools
- that utilize these methods during planned downtime.

772 6.15.3 Manufacturing Profile Subcategories

773 ID.AM-3, ID.AM-4, PR.AC-5, DE.AE-1

774 775 776

- 6.16 Time Synchronization
- 777 Time synchronization solutions enable a manufacturer to synchronize time for all manufacturing
- system components to generate accurate timestamps.

779

- **780 6.16.1 Security Benefit**
- 781 Time synchronization is critical for authentication protocols such as Kerberos in order to prevent
- 782 replay attacks. Time synchronization is also useful when correlating events or logs during
- 783 investigation purposes.

784

- 785 **6.16.2 Potential System Impacts**
- 786 Time synchronization should not impact the manufacturing system, but the effects of
- unsynchronized time or misconfiguration can potentially impact services that require the time to
- 788 be synchronized.
- 789 **6.16.3 Manufacturing Profile Subcategories**
- 790 PR.PT-1

827

792	6.17 Credential Management
793 794	Credential management tools enables a manufacturer to manage the life cycle of user authentication credentials.
795 796	6.17.1 Security Benefit
797 798 799 800 801	Credential management enables manufactures to securely store and preform lifecycle management activities of credentials such as required password changes, defining privilege levels on a per user basis and the capability to revoke credentials. Some credentials management solutions minimize the attack surface by eliminating static and long-lived privilege grants.
802	6.17.2 Potential System Impacts
803 804	Credential management tools should not impact the manufacturing system, as they are not typically installed or operated within the manufacturing system.
805	6.17.3 Manufacturing Profile Subcategories
806 807	PR.AC-1, PR.MA-1, PR.MA-2
808	6.18 Authentication and Authorization
809 810 811	Authentication and authorization tools enable a manufacturer to verify the identity of a user, determine if a user has permission to access a system resource, and set the privileges each user has, including the principle of least privilege.
812 813	6.18.1 Security Benefit
814 815 816 817	With a centralized authentication system, users can access systems through a single set of login credentials. Consolidating authentication and authorization functionality on a single platform provides internal IT staff with a consistent method for managing user access. Least privilege ensures users/programs are given only permission required to perform their task.
818 819	6.18.2 Potential System Impacts
820 821 822 823 824	Authentication and authorization tools can potentially impact the manufacturing system. These tools typically require a software agent to be installed on the device. Backup authentication and authorization servers should be implemented to prevent operator "loss of view" and "loss of control" incidents. Manufacturers should determine where authentication and authorization is not advisable for performance, safety, or reliability reasons.
825	6.18.3 Manufacturing Profile Subcategories

PR.AC-1, PR.MA-1, PR.MA-2, PR-PT-3, PR.PT-4, DE.CM-3

828	6.19 Anti-virus/malware
829 830	Anti-virus/malware tools enable a manufacturer to monitor computing devices to identify all major types of malware and prevent or contain malware incidents.
831 832	6.19.1 Security Benefit
833 834 835	Malware is the most common threat for many manufactures. Anti-virus/malware tools can protect devices from being infected with malware, such as ransomware, viruses, worms, trojans, and malicious mobile code.
836 837	6.19.2 Potential System Impacts
838 839 840 841 842 843	Anti-virus/malware tools can potentially impact the manufacturing system. Anti-virus/malware may require a software agent to be installed on the device or may perform authenticated scanning via the network. If possible, these tools should be configured to use the minimum amount of processing power required for proper operation. Anti-virus/malware tools that utilize network-based authenticated scanning may generate excessive network traffic. These tools should be configured to use the minimum amount of network bandwidth required for proper operation. It is recommended that scans be planned around scheduled downtime.
845	6.19.3 Manufacturing Profile Subcategories
846 847 848 849	DE.CM-4 6.20 Risk Assessment
850 851 852	Risk assessment tools enable a manufacturer to perform risks assessments of the manufacturing system.
853	6.20.1 Security Benefit
854 855 856 857 858 859 860 861 862 863 864	A risk assessment will evaluate an organization's security posture by considering external as well as internal threats. In doing so, a risk assessment will identify current security vulnerabilities, control gaps, and noncompliance with standards. It is performed either via manual audits consisting of surveys, discussions, and/or questionnaires. Risk assessments are part of an overall risk management process, providing senior leaders/executives with the information needed to determine appropriate courses of action in response to identified risks. The results of these assessments can be leveraged to create awareness amongst employees and be used as a training tool as well. Performing regular risks assessments reduces incidents in the workplace.
865	6.20.2 Potential System Impacts

6.20.2 Potential System Impacts

866

867

Risk assessment tools should not impact the manufacturing system, as they are typically operated and accessed outside of the manufacturing system.

868	6.20.3 Manufacturing Profile Subcategories
869 870 871	ID.RA-1
872	6.21 Vulnerability Scanning
873 874 875	Vulnerability scanning tools enable a manufacturer to scan, detect, and identify software flaws or misconfigurations that cause a weakness in the security of the manufacturing system.
876	6.21.1 Security Benefit
877 878 879	Identification of known security vulnerabilities present in the manufacturing network can be used to help inform patch management activities.
880	6.21.2 Potential System Impacts
881 882 883 884 885 886 887	Vulnerability scanning tools can impact an operational system. Vulnerability scanning tools may require a software agent to be installed on the device or may perform authenticated scanning via the network. Vulnerability scanning tools may generate excessive network traffic or, in extreme cases, cause device failures due to the intrusive methods used during scanning. These tools should be configured to use the minimum amount of network bandwidth required for proper operation. It is recommended that scans be planned around scheduled downtime and not be performed while the system is operational.
888	6.21.3 Manufacturing Profile Subcategories
889 890 891	ID.RA-1, DE.CM-8
892	6.22 Vulnerability Management
893 894 895	Vulnerability management tools enable a manufacturer to document, manage, and mitigate vulnerabilities discovered in the manufacturing system.
896	6.22.1 Security Benefit
897 898 899 900	Vulnerability management tools allows a manufacture to apply security updates to its systems and identify where compensating controls are needed to protect equipment that can't be updated.
901	6.22.2 Potential System Impacts
902 903 904 905 906 907	Vulnerability management can potentially impact the manufacturing system. A patch may remove a vulnerability, but it can also introduce a greater risk from a production or safety perspective. Patching a vulnerability may also change the way the operating system or application functions. It is recommended to consult with the product vendor to see if they have a list of approved patches and a vulnerability management process. It is recommended that vulnerability management be planned around scheduled downtime.

908	6.22.3 Manufacturing Profile Subcategories
909 910	ID.RA-1, DE.CM-4, RS.MI-3
911 912	6.23 Incident Management
913 914 915	Incident management tools enable a manufacturer to document, track, and coordinate the mitigation of an adverse event in manufacturing system devices or networks.
916	6.23.1 Security Benefit
917 918 919 920 921	Incident management tools enable manufacturers to minimize downtimes due to incidents and increase the efficiency and productivity of the manufacturing system. Information gained during incident handling can be used to better prepare for handling any future incident. Incident response plans enable organizations to act proactively before an incident or immediately after an incident is noticed to limit the impact from incidents that occur.
922 923	6.23.2 Potential System Impacts
924 925	Incident management tools should not impact the manufacturing system, as they are typically operated and accessed outside of the manufacturing system.
926	6.23.3 Manufacturing Profile Subcategories
927 928	RS.MI-2, RS.MI-3
929 930	6.24 Network Monitoring
931 932 933 934	Network monitoring tools enable a manufacturer to capture, store, and audit network traffic from the manufacturing system networks, and monitor for indicators of potential cybersecurity incidents.
93 4 935	6.24.1 Security Benefit
936 937 938 939 940	Network monitoring tools can identify suspicious traffic and other threat vectors, allowing manufactures to respond fast to an incident. They can help to reduce incidents caused by human error, configuration issues and other environmental factors. Effective network monitoring helps to detect, diagnose, and resolve network performance issues, reducing incidents by proactively identifying threats and bottlenecks.
941 942	6.24.2 Potential System Impacts
943 944 945 946	Network monitoring tools typically should not impact the manufacturing system, as they are typically operated and accessed outside of the manufacturing system. However, certain methods of capturing network traffic (e.g., network probes, mirror ports) can increase processing load on network devices and can increase network latency.

947	6.24.3 Manufacturing Profile Subcategories
948	PR.DS-5, PR.MA-2, PR.PT-4, DE.CM-1, DE.CM-6, DE.CM-7
949	
950	
951	6.25 System Use Monitoring
952	System use monitoring solutions enable a manufacturer to monitor, store, audit, and restrict the
953 954	activities of manufacturing system users.
955	6.25.1 Security Benefit
956	Monitoring systems and users within the organizations manufacturing environment helps to
957	ensure users and systems are behaving as expected. This capability can also aid in
958	troubleshooting when an issue occurs by providing information about which users where
959	working within the system during the time period. Monitoring also helps show if there is a
960	misconfiguration introduced in the manufacturing system.
961	
962	6.25.2 Potential System Impacts
963	System use monitoring tools can potentially impact the manufacturing system. These tools
964	typically require a software agent to be installed on the device, utilizing processing power and
965	network bandwidth. If possible, software agents should be configured to use the minimum
966	amount of processing power required for proper operation.
967	6.25.3 Manufacturing Profile Subcategories
968	PR.AC-1, PR.DS-3, PR.MA-2, DE.CM-3
969	
970	
971	6.26 Maintenance Tracking
972	Maintenance tracking solutions enable a manufacturer to schedule, track, authorize, monitor, and
973 974	audit maintenance and repair activities to manufacturing system computing devices.
975	6.26.1 Security Benefit
976	Tracking changes to devices within the manufacturing system ensures visibility into maintenance
977	logs and changes performed. Tracking these events also provides an audit trail that can aid in
978	troubleshooting, response, and recovery activities. Maintenance tracking can also provide
979	visibility into when components should be serviced and help inform end of life decisions. This
980	type of tracking also helps changes to be coordinated in advance as to not cause disruption within
981	manufacturing system.
982	
983	6.26.2 Potential System Impacts
984	Maintenance tracking tools should not impact the manufacturing system, as they are typically
985	operated and accessed outside of the manufacturing system.

986	6.26.3 Manufacturing Profile Subcategories
987 988	PR.MA-1, PR.MA-2
989 990	6.27 Physical Access Control
991 992 993	Physical access control solutions enable a manufacturer to deny or restrict access to the manufacturing system by unauthorized individuals.
994	6.27.1 Security Benefit
995 996 997 998	Limiting physical access to only authorized individuals protects manufacturing system from malicious actors getting local access to critical components. These protections also help prevent accidental or unintentional damage.
999	6.27.2 Potential System Impacts
000	Physical access control tools should not impact the manufacturing system.
001	6.27.3 Manufacturing Profile Subcategories
1002	PR.AC-2, PR.DS-5, PR.MA-1
004	6.28 Physical Access Monitoring
1005	Physical access monitoring solutions enable a manufacturer to record, monitor, archive, and audit physical access to the manufacturing system by all individuals.
1007 1008	6.28.1 Security Benefit
1009 1010 1011 1012 1013	The ability to record, monitor, archive and audit physical access to the manufacturing facility and locations within allows provides visibility into physical presence during activities being performed. These logs can be correlated with logical logs to help identify malicious threat actors and other harmful activity.
013	6.28.2 Potential System Impacts
015	Physical access monitoring tools should not impact the manufacturing system.
016	6.28.3 Manufacturing Profile Subcategories
017 018 019	PR.AC-2, PR.PT-1, DE.CM-2, DE.CM-3

1021	6.29 Ports and Services Lockdown
1022 1023 1024 1025	Ports and services lockdown solutions enable a manufacturer to discover and disable nonessential physical and logical network ports and services.
	6.29.1 Security Benefit
1026 1027 1028 1029 1030 1031	The ability to discover and disable unused physical ports within the manufacturing will prevent rogue devices from being able to connect to the network. These types of devices could create a potential entry point for malicious threat actors. A comprehensive understanding of which logical ports are in use and the services are required within the network provides additional defense in depth protection.
1031	6.29.2 Potential System Impacts
1033 1034 1035	Locking-down ports and services can potentially impact the manufacturing system. Care must be taken to understand the role of all ports and services before they are disabled to verify they are not required for manufacturing system operations.
1036	6.29.3 Manufacturing Profile Subcategories
1037 1038 1039	PR.IP-1, PR.PT-3
1040	6.30 Media Protection
1041 1042 1043	Media protection solutions enable a manufacturer to restrict the use of portable media within the manufacturing system.
1043	6.30.1 Security Benefit
1045 1046 1047	Media protection solutions reduce the threat of unknown and potentially malicious devices being connected to the manufacturing system equipment.
1047	6.30.2 Potential System Impacts
1049 1050 1051 1052	Media protection solutions can potentially impact the manufacturing system. Media protection for privileged users may be impactful to the manufacturing system by limiting their ability to respond to a manufacturing system event or incident. Care must be taken to verify privileged users have the access required to perform their roles and functions.
1053	6.30.3 Manufacturing Profile Subcategories
1054 1055 1056 1057	PR.PT-2

1058	6.31 Encryption
1059 1060	Encryption solutions enable a manufacturer to encode sensitive manufacturing system data so that only authorized users can access it.
1061 1062	6.31.1 Security Benefit
1063 1064 1065 1066	Encryption provides data confidentiality when data is in use, in transit or at rest by converting plaintext into ciphertext that can only be viewed by recipients having the correct keys. If data is compromised or leaked the likelihood of sensitive information being exposed would be minimized.
1067 1068	6.31.2 Potential System Impacts
1069 1070 1071 1072 1073 1074	Tools that perform methods of encryption can potentially impact the manufacturing system. Computational operations to encrypt and decrypt data require processing power and memory. These effects can be exacerbated when they are executed on embedded devices. Depending on the encryption and decryption methods used, time-sensitive data communications may also be impacted. Physical network devices used to encrypt traffic between multiple devices may increase network latency.
1075	6.31.3 Manufacturing Profile Subcategories
1076 1077 1078	PR.DS-5
1079	6.32 Data Loss Prevention
1080 1081 1082	Data loss prevention solutions enable a manufacturer to detect and prevent the unauthorized use and transmission of sensitive manufacturing system data.
1082	6.32.1 Security Benefit
1084	Detect and prevents exposure of sensitive information across network devices.
1085 1086	6.32.2 Potential System Impacts
1087 1088 1089 1090 1091 1092 1093	Network-based data loss prevention tools that monitor and detect for data loss should not typically impact the manufacturing system. Data loss prevention tools that are implemented as in-line network devices can potentially increase network latency across the boundary potentially block all network traffic during a power or software failure. Endpoint-based data loss prevention tools can potentially impact the manufacturing system, as they utilize processing power and/or network bandwidth. If possible, these tools should be configured to use the minimum amount of processing power required for proper operation.
1094	6.32.3 Manufacturing Profile Subcategories
1095 1096 1097	PR.DS-5

1098	6.33 Media Sanitization
1099 1100 1101 1102	Media sanitization solutions enable a manufacturer to render data written on media unrecoverable.
	6.33.1 Security Benefit
1103 1104 1105 1106 1107	Media sanitization solutions ensure confidential information is removed/destroyed from any device containing storage media, such as USB drives, external hard drives and internal hard drives. Devices not sanitized appropriately can become a security concern when decommissioned items are no longer in the company's possession.
1107	6.33.2 Potential System Impacts
1109 1110	Media sanitization tools should not impact the manufacturing system, as they are typically operated outside of the manufacturing system.
1111	6.33.3 Manufacturing Profile Subcategories
1112 1113 1114	PR.DS-3, PR-IP-6
1115	6.34 Event Logging
1116 1117 1118	Event logging solutions enable a manufacturer to capture, store, archive, and audit the events occurring within the manufacturing system and its networks.
1116	6.34.1 Security Benefit
1120 1121 1122 1123 1124	Event logging provides important information with regard to operations of the system. This information can aid in improving reporting, log collection, analysis and can help preventing potential security breaches. Robust logging capabilities help meet any compliance requirements as well as reducing the impact of security incidents.
1125	6.34.2 Potential System Impacts
1126 1127 1128 1129 1130 1131 1132	Event logging solutions can potentially impact the manufacturing system. In order for the event logger to operate properly, devices within the manufacturing system must generate messages destined for the logger. Network bandwidth will be consumed to send these messages, and the amount of traffic is highly dependent on the number of hosts and the configured logging level (e.g., critical errors, warnings, debug). A balance must be found between the amount of consumed network bandwidth and the desired logging level. Processing load may increase on devices that send large number of messages to the event logger.
1133	6.34.3 Manufacturing Profile Subcategories
1134 1135 1136	PR.PT-1, DE.AE-3, DE.CM-1, DE.CM-6, DE.DP-3, RS.AN-3

1137	6.35 Forensics
1138 1139 1140	Forensic solutions enable a manufacturer to identify, collect, examine, and analyze data from the manufacturing system to determine the cause of an incident.
1141	6.35.1 Security Benefit
1142 1143 1144 1145 1146 1147 1148	Collection of forensics related data within a network environment provides the ability to examine network data for additional evidence needed to determine malicious activities and identify potential actors. Collections of system/network logs can help identify threat actors for prosecution. Forensics logs are also useful if the situation requires help from an outside incident response company. 6.35.2 Potential System Impacts
1149 1150	Forensic tools should not impact the manufacturing system, as they are typically operated outside of the manufacturing system.
1151	6.35.3 Manufacturing Profile Subcategories
1152 1153	DE.AE-2

			Hardware Inventory	Software Inventory	Systems Development Lifecycle Management	Network Architecture Documentation	Configuration Management	Baseline Establishment	Change Control	Configuration Backups	Data Backup	Data Replication	Network Segmentation and Segregation	Network Boundary Protection	Secure Remote Access	Managed Network Interfaces	Map Data Flows	Time Synchronization	Credential Management	Authentication and Authorization	Anti-virus/malware	Risk Assessment	Vulnerability Scanning	Vulnerability Management	Incident Management	Network Monitoring	System Use Monitoring	Maintenance Tracking	Physical Access Control	Physical Access Monitoring	Ports and Services Lockdown	Media Protection	Encryption	Data Loss Prevention	Media Sanitization	Event Logging	Forensics
		ID.AM-1	•																																		
	Asset Management	ID.AM-2		•																																	
ID	Asset Wallagement	ID.AM-3				•	•	•									•															L	L	L	L	L	Ш
		ID.AM-4				•	•										•															₩				_	
	Risk Assessment	ID.RA-1																				•	•	•								-					Н
	Access Control	PR.AC-1 PR.AC-2																	•	•		-		-			•		•			₩				┢	
	Access control	PR.AC-5											•	•	•	•	•												Ť	Ť							
		PR.DS-3	•		•																	7		_								\vdash		М			
	Data Security	PR.DS-5																								•	•		•				•	•			
		PR.IP-1			•		•	•	•	•																					•	П					П
		PR-IP-2			•																																
PR	Processes and Procedures	PR.IP-3							•															_								L	L	L	ᆫ	L	Ш
		PR.IP-4					•			•	•	•												_								4			_		
		PR.IP-6			•			_																											•	L	
	Maintenance	PR.MA-1 PR.MA-2			-		•		•										•	•		-		+		•	•	•	•			₩				⊨	
		PR.IVIA-2						-							•			•	•	•						•	•	•		•						•	
		PR.PT-2		П																		7		_						Ť		•		m		Ť	
	Protective Technology	PR.PT-3																		•											•	Ė					
		PR.PT-4												•						•					7	•						Г					П
		DE.AE-1						•									•																				
	Anomalies and Events	DE.AE-2						Ⅱ														┚	▔	I	I							匚	匚	╚	匚		•
		DE.AE-3																																		•	
		DE.CM-1												•												•										•	
DE		DE.CM-2						-												•		4	+	-	+		•			•		-					
DE	Security Continuous	DF (M-4																		•	•			•			•			•				H			
	Monitoring	DE.CM-4																				7		-													
		DE.CM-7	•	•	•			•	•																_	•											
		DE.CM-8																					•														
	Detection Processes	DE.DP-3																																		•	
	Analysis	RS.AN-3						▔														┚	▔	I	J							匚			匚	•	•
RS	Mitigation	RS.MI-2																						_	•							4					
		RS.MI-3																						•	•							丄	乚	Ш	Щ	丄	

Table 6-1. Mapping of CSF Manufacturing Profile Subcategories to Technical Capabilities

Table 6-1 summarizes the information discussed in this Section and shows the coverage of CSF Manufacturing Profile Subcategories addressed when the technical capabilities are implemented as part of a cybersecurity program.

162

163

164

165

7. Capabilities Mapping to Manufacturing Profile

This section examines the policies and procedures, described in Section 5, and/or technical solutions, described in Section 6, required to meet the language specified in each particular Subcategory, and lists potential solutions that fulfil the requirements that are accessible by small manufactures. Accessibility criteria included cost, ease of use, and level of effort to implement. The list of potential solutions is not intended to be all inclusive, but to provide examples. Specific solutions that were implemented in the lab environment for each use case are included in Volume 2 and Volume 3.

Function	Category	Subcategory	Manufacturing Profile	Implementation Overview
	Asset	<u>ID.AM-1</u>	Low Document an inventory of manufacturing system components that reflects the current system. Manufacturing system components include for example PLCs, sensors, actuators, robots, machine tools, firmware, network switches, routers, power supplies, and other networked components or devices. System component inventory is reviewed and updated as defined by the organization. Information deemed necessary for effective accountability of manufacturing system components includes, for example, hardware inventory specifications, component owners, networked components or devices, machine names and network addresses. Inventory specifications include, for example, manufacturer, device type, model, serial number, and physical location.	These subcategory requirements can be met by implementing solutions that provide the Hardware Inventory technical capability. Potential solutions for meeting these subcategory requirements include: Open-AudIT, Nmap, LANSweeper, Spiceworks, OCSinventory-ng, Excel (manual entry) Solutions that were implemented in use cases: Open-AudIT
IDENTIFY	Management (ID.AM)	ID.AM-2	Low Document an inventory of manufacturing system software components that reflects the current system. Manufacturing system software components include for example software license information, software version numbers, HMI and other ICS component applications, software, operating systems. System software inventory is reviewed and updated as defined by the organization.	These subcategory requirements can be met by implementing solutions that provide the Software Inventory technical capability. Potential solutions for meeting these subcategory requirements include: Open-AudIT, Nmap, LANSweeper, Spiceworks, OCSinventory-ng, Excel (manual entry) Solutions that were implemented in use cases: Open-AudIT

Function	Category	Subcategory	Manufacturing Profile	Implementation Overview
		ID.AM-3	Low Document all connections within the manufacturing system, and between the manufacturing system and other systems. All connections are documented, authorized, and reviewed. Connection information includes, for example, the interface characteristics, data characteristics, ports, protocols, addresses, description of the data, security requirements, and the nature of the connection.	These subcategory requirements can be met by implementing solutions that provide the Network Architecture Documentation, Configuration Management, Baseline Establishment, and Map Data Flows technical capabilities. Potential solutions for meeting these subcategory requirements include: GRASSMARLIN, Microsoft Visio, Wireshark, Nmap, Open-AudIT, Tenable Nessus, Ntopng Solutions that were implemented in use cases GRASSMARLIN Microsoft Visio Wireshark Open-AudIT
IDENTIFY	Asset Management (ID.AM)	ID.AM-4	Low Identify and document all external connections for the manufacturing system. Examples of external systems include engineering design services, and those that are controlled under separate authority, personal devices, and other hosted services.	These subcategory requirements can be met by implementing solutions that provide the Network Architecture Documentation, Configuration Management, and Map Data Flows technical capabilities. Potential solutions for meeting these subcategory requirements include: GRASSMARLIN, Microsoft Visio, Wireshark, Nmap, Open-AudIT, Tenable Nessus, Ntopng Solutions that were implemented in use cases GRASSMARLIN Microsoft Visio Wireshark Open-AudIT

Function	Category	Subcategory	Manufacturing Profile	Implementation Overview
IDENTIFY	Asset Management (ID.AM)	<u>ID.AM-5</u>	Low Identify and prioritize manufacturing system components and functions based on their classification, criticality, and business value. Identify the types of information in possession, custody, or control for which security safeguards are needed (e.g. sensitive or protected information).	These subcategory requirements can be met by developing policies and procedures in the Asset Criticality Matrix section of the Risk Management document
		<u>ID.AM-6</u>	Establish and maintain personnel cybersecurity roles and responsibilities for the manufacturing system. Include cybersecurity roles and responsibilities for third-party providers. Third-party providers are required to notify the organization of any personnel transition (including transfers or terminations) involving personnel with physical or logical access to the manufacturing system components. Third-party providers include, for example, service providers, contractors, and other organizations providing manufacturing system development, technology services, outsourced applications, or network and security management.	These subcategory requirements can be met by developing policies and procedures in the Role-based Security Responsibilities section of the Security Policy document
	Business Environment (ID.BE)	ID.BE-1	Low Define and communicate the organization's role in the supply chain. Identify the upstream and downstream supply channels that are outside of the organization's operations. Identify the overall mission supported by the manufacturing system.	These subcategory requirements can be met by developing policies and procedures in the Organization Overview section of the Security Program document.
		onment	Low Define and communicate the manufacturer's place in critical infrastructure and its industry sector. Define and communicate critical infrastructure and key resources relevant to the manufacturing system. Develop, document, and maintain a critical infrastructure and key resources protection plan.	These subcategory requirements can be met by developing policies and procedures in the Organization Overview section of the Security Program document.

Function	Category	Subcategory	Manufacturing Profile	Implementation Overview
	Business Environment (ID.BE)	ID.BE-3	Low Establish and communicate priorities for manufacturing missions, objectives, and activities with consideration for security and the resulting risk to manufacturing operations, components, and individuals. Identify critical manufacturing system components and functions by performing a criticality analysis.	These subcategory requirements can be met by developing policies and procedures in the Organization Overview section of the Security Program document.
		<u>ID.BE-4</u>	Low Identify and prioritize supporting services for critical manufacturing system processes and components. Provide an uninterruptable power supply for identified critical manufacturing system components to facilitate the transition of the manufacturing system to long-term alternate power in the event of a primary power source loss.	These subcategory requirements can be met by developing policies and procedures in the Organization Overview and Emergency Power sections of the Security Program document.
IDENTIFY		ID.BE-5	Low Establish resilience requirements for the manufacturing system to support delivery of critical services.	These subcategory requirements can be met by developing policies and procedures in the RPO and RTO Targets section of the Incident Recovery document
	Governance (ID.GV)	<u>ID.GV-1</u>	Develop and disseminate a security policy that provides an overview of the security requirements for the manufacturing system. The policy includes, for example, the identification and assignment of roles, responsibilities, management commitment, coordination among organizational entities, and compliance. It also reflects coordination among organizational entities responsible for the different aspects of security (i.e., technical, physical, personnel, cyber-physical, access control, media protection, vulnerability management, maintenance, monitoring), and covers the full life cycle of the manufacturing system. Review and update the security policy as determined necessary. Ensure the security policy is approved by a senior official with responsibility and accountability for the risk being incurred by manufacturing operations.	These subcategory requirements can be met by developing policies and procedures in the Security Policy document

Function	Category	Subcategory	Manufacturing Profile	Implementation Overview
		ID.GV-2	Low Develop and disseminate a security program for the manufacturing system that includes, for example, the identification of personnel security roles and assignment of responsibilities, management commitment, coordination among organizational entities, and compliance. This includes security requirements, roles and responsibilities for third-party providers. Review and update the security program as determined necessary.	These subcategory requirements can be met by developing policies and procedures in the Security Program document
		ID.GV-3	Low Ensure that legal and regulatory requirements affecting the manufacturing operations regarding cybersecurity are understood and managed.	These subcategory requirements can be met by developing policies and procedures in the Applicable Laws and Regulations section of the Security Program document.
IDENTIFY	Governance (ID.GV)	ID.GV-4	Develop a comprehensive strategy to manage risk to manufacturing operations. Include cybersecurity considerations in the risk management strategy. Review and update the risk management strategy as determined necessary. Determine and allocate required resources to protect the manufacturing system.	These subcategory requirements can be met by developing policies and procedures in the Risk Management document

Function	Category	Subcategory	Manufacturing Profile	Implementation Overview
		ID.RA-1	Low Develop a plan to identify, document, and report vulnerabilities that exist on the manufacturing system. Include the use of vulnerability scanning where safe and feasible on the manufacturing system, its components, or a representative system.	Some of these subcategory requirements can be met by implementing solutions that provide the Risk Assessment, Vulnerability Scanning and Vulnerability Management technical capabilities. Potential solutions for meeting these subcategory requirements include: DHS Cybersecurity Evaluation Tool (CSET), NamicSoft, OpenVAS, Tenable Nessus, AlienVault OSSIM, Microsoft Excel (Manual) Solutions that were implemented in use cases: CSET NamicSoft Tenable Nessus Some of these subcategory requirements can be met by developing policies and procedures in the Vulnerability Management Process section of the Procedures document
IDENTIFY	Risk Assessment (ID.RA)	ID.RA-2	Establish and maintain ongoing contact with security groups and associations, and receive security alerts and advisories. Security groups and associations include, for example, special interest groups, forums, professional associations, news groups, and/or peer groups of security professionals in similar organizations. Implement a threat awareness program that includes a cross-organization information-sharing capability. Organizations should consider having both an unclassified and classified information sharing capability. Collaborate and share information about potential vulnerabilities and incidents on a timely basis. The DHS National Cybersecurity & Communications Integration Center (NCCIC) [6] serves as a centralized location where operational elements involved in cybersecurity and communications reliance are coordinated and integrated. The Industrial Control Systems Cyber Emergency Response Team (ICS-CERT) [7] collaborates with international and private sector Computer Emergency Response Teams (CERTs) to share control systems-related security incidents and mitigation measures.	These subcategory requirements can be met by developing policies and procedures in the Information Sharing Plan and Security Awareness Training sections of Security Program document, Risk Identification section of Risk Management document, and Guidelines for Information Sharing section of Incident Response Plan document.

Function	Category	Subcategory	Manufacturing Profile	Implementation Overview
		ID.RA-3	Low Conduct and document periodic assessment of risk to the manufacturing system that takes into account threats and likelihood of impact to manufacturing operations and assets. The risk assessment includes threats from insiders and external parties.	These subcategory requirements can be met by developing policies and procedures in the Risk, Monitor and Control section of the Risk Management document
	Risk	ID.RA-4	Low Conduct criticality reviews of the manufacturing system that define the potential adverse impacts to manufacturing operations, assets, and individuals if compromised or disabled.	These subcategory requirements can be met by developing policies and procedures in the Periodic Reviews section of the Risk Management document
	Assessment (ID.RA)	ID.RA-5	Low Conduct risk assessments of the manufacturing system incorporating threats, vulnerabilities, likelihood, and impact to manufacturing operations, assets, and individuals. Disseminate risk assessment results to relevant stakeholders.	These subcategory requirements can be met by developing policies and procedures in the Risk Monitor and Control and Risk Reporting sections of the Risk Management document
IDENTIFY		<u>ID.RA-6</u>	Low Develop and implement a comprehensive strategy to manage risk to the manufacturing system that includes the identification and prioritization of risk responses.	These subcategory requirements can be met by developing policies and procedures in the Risk Management document
		ID.RM-1	Low Establish a risk management process for the manufacturing system that effectively identifies, communicates, and facilitates addressing risk-related issues and information among key stakeholders internally and externally.	These subcategory requirements can be met by developing policies and procedures in the Risk Notification Process section of the Risk Management document
	Risk Management Strategy (ID.RM)	ID.RM-2	Low Define the risk tolerance for the manufacturing system.	These subcategory requirements can be met by developing policies and procedures in the Risk Tolerance section of the Risk Management document
	,,	ID.RM-3	Low Ensure the risk tolerance for the manufacturing system is informed by the organization's role in critical infrastructure and sector-specific risk analysis.	These subcategory requirements can be met by developing policies and procedures in the Risk Tolerance section of the Risk Management document

Function	Category	Subcategory	Manufacturing Profile	Implementation Overview
		PR.AC-1	Establish and manage identification mechanisms and credentials for users and of the manufacturing system.	These subcategory requirements can be met by implementing solutions that provide the Credential Management, Authentication and Authorization, and System Use Monitoring technical capabilities. Potential solutions for meeting these subcategory requirements include: Microsoft Active Directory, FreeIPA, OpenLDAP, native operating system/device capabilities Solutions that were implemented in use cases: Microsoft Active Directory Native operating system/device capabilities
PROTECT	Access Control (PR.AC)	PR.AC-2	Protect physical access to the manufacturing facility. Determine access requirements during emergency situations. Maintain and review visitor access records to the facility where the manufacturing system resides. Physical access controls may include, for example, lists of authorized individuals, identity credentials, escort requirements, guards, fences, turnstiles, locks, monitoring of facility access.	These subcategory requirements can be met by implementing solutions that provide the Physical Access Control and Physical Access Monitoring technical capabilities. Potential solutions for meeting these subcategory requirements include: lists of authorized individuals, sign in/out sheets, identity credentials, escort requirements, guards, fences, turnstiles, locks, electronic access control systems, cameras, monitoring of facility access. Solutions that were implemented in use cases: Locks Fences Electronic Access Control System Sign in/out sheet
		PR.AC-3	Establish usage restrictions, connection requirements, implementation guidance, and authorizations for remote access to the manufacturing system. Provide an explicit indication of active remote access connections to users physically present at the devices. Remote access methods include, for example, wireless, dial-up, broadband, VPN connections, mobile device connections, and communications through external networks.	These subcategory requirements can be met by developing policies and procedures in the Remote Access section of the Security Policy document

Function	Category	Subcategory	Manufacturing Profile	Implementation Overview
		PR.AC-4	Low Define and manage access permissions for users of the manufacturing system. Identify and document user actions that can be performed on the manufacturing system without identification or authentication (e.g. during emergencies).	These subcategory requirements can be met by developing policies and procedures in the Actions with/without Authentication section of the Standard Operating Procedures document
PROTECT	Access Control (PR.AC)	PR.AC-5	Protect network integrity of the manufacturing system, incorporating network segmentation and segregation where appropriate. Identify and control connections between system components. Monitor and control connections and communications at the external boundary and at key internal boundaries within the manufacturing system. Employ boundary protection devices. Boundary protection mechanisms include, for example, routers, gateways, unidirectional gateways, data diodes, and firewalls separating system components into logically separate networks or subnetworks.	These subcategory requirements can be met by implementing solutions that provide the Network Segmentation and Segregation, Network Boundary Protection, Secure Remote Access, Managed Network Interfaces, Map Data Flows technical capabilities. Potential solutions for meeting these subcategory requirements include: routers, gateways, unidirectional gateways, data diodes, firewalls, DMZ, switches, SNORT, BRO, VPNs, remote desktops, Native operating system/device capabilities, GRASSMARLIN, Microsoft Visio, Wireshark, Ntopng Solutions that were implemented in use cases: Routers Firewalls DMZ Switches VPNs TeamViewer Native operating system/device capabilities GRASSMARLIN Microsoft Visio Wireshark
	Awareness and Training (PR.AT)	PR.AT-1	Provide security awareness training for all manufacturing system users and managers. Training could include, for example, a basic understanding of the protections and user actions needed to maintain security of the system, responding to suspected cybersecurity incidents, and awareness of operational security.	These subcategory requirements can be met by developing policies and procedures in the Security Awareness Training section of the Security Program document

Function	Category	Subcategory	Manufacturing Profile	Implementation Overview
	Awareness and Training (PR.AT)	PR.AT-2	Low Ensure that users with privileged access to the manufacturing system understand the requirements and responsibilities of their assignments. Establish standards for measuring, building, and validating individual qualifications for privileged users.	These subcategory requirements can be met by developing policies and procedures in the Security Awareness Training section of the Security Program document
		PR.AT-3	Establish and enforce security requirements for third-party providers and users. Ensure that third-party providers understand their responsibilities regarding the security of the manufacturing system and the responsibilities of their assignments. Require notifications be given for any personnel transfers, termination, or transition involving personnel with physical or logical access to the manufacturing system components. Ensure that providers of external system services comply with defined security requirements. Monitor and audit external service providers for security compliance.	These subcategory requirements can be met by developing policies and procedures in the Security Awareness Training and Third party responsibilities and requirements section of the Security Program document.
PROTECT		PR.AT-4	Low Ensure that senior executives understand the requirements for the security and protection of the manufacturing system, and their responsibilities for achieving them.	These subcategory requirements can be met by developing policies and procedures in the Commitment from Management section of the Security Program document
		PR.AT-5	Low Ensure that personnel responsible for the physical protection and security of the manufacturing system and facility are trained for, and understand their responsibilities. Establish standards for measuring, building, and validating individual qualifications for physical security personnel.	These subcategory requirements can be met by developing policies and procedures in the Employee Requirements section of the Security Policy document
		PR.DS-1	Low None	N/A
	Data Security (PR.DS)	PR.DS-2	None Low	N/A

Function	Category	Subcategory	Manufacturing Profile	Implementation Overview
PROTECT	Data Security (PR.DS)	PR.DS-3	Enforce accountability for all manufacturing system components throughout the system lifecycle, including removal, transfers, and disposition. Sanitize portable media prior to disposal, release, or reuse. All system components entering and exiting the facility are authorized, monitored, and controlled, and records are maintained of those items.	Some of these subcategory requirements can be met by implementing solutions that provide the Hardware Inventory, Software Inventory, Systems Development Lifecycle Management, and Media Sanitization technical capabilities. Potential solutions for meeting these subcategory requirements include: Open-AudIT, LANSweeper, Spiceworks, OCSinventory-ng, AlienVault OSSIM, MS Excel (Manual), media sanitization tools. Solutions that were implemented in use cases: Open-AudIT DBAN Some of these subcategory requirements can be met by developing policies and procedures in the Lifecycle Accountability of Devices section of the Security Policy document and Media Sanitization Procedures document.
	(PR.DS)	<u>PR.DS-4</u>	Ensure that adequate resources are maintained for manufacturing system information processing, networking, telecommunications, and data storage. Off-load audit records from the manufacturing system for processing to an alternate system.	These subcategory requirements can be met by developing policies and procedures in the Event Logging and Ensure Resources are Maintained sections of the Standard Operating Procedures document.

Function	Category	Subcategory	Manufacturing Profile	Implementation Overview
PROTECT	Data Security (PR.DS)	PR.DS-5	Protect the manufacturing system against data leaks. Monitor the manufacturing system at the external boundary and at key internal points to detect unauthorized access and use. Develop and document access agreements for all users of the manufacturing system.	Some of these subcategory requirements can be met by implementing solutions that provide the Network Monitoring, System Use Monitoring, Physical Access Control, Encryption, and Data Loss Prevention technical capabilities. Potential solutions for meeting these subcategory requirements include: Security Onion, SNORT, Suricata, Zeek Network Security Monitor, Native operating system/device capabilities, lists of authorized individuals, sign in/out sheets, identity credentials, escort requirements, guards, fences, turnstiles, locks, electronic access control systems, cameras, monitoring of facility access, Microsoft EFS, Microsoft BitLocker, AxCrypt, VeraCrypt, GTB Inspector, Comodo DOME Solutions that were implemented in use cases: Security Onion Microsoft EFS Locks Fences Electronic Access Control System Sign in/out sheets GTB Inspector VeraCrypt Some of these subcategory requirements can be met by developing policies and procedures in the User Access Agreement section of the Security Policy document
			Low	N/A
		<u>PR.DS-6</u>	None	
			Low	N/A
		PR.DS-7	None	

Function	Category	Subcategory	Manufacturing Profile	Implementation Overview
PROTECT	Information Protection Processes and Procedures (PR.IP)	PR.IP-1	Develop, document, and maintain a baseline configuration for the manufacturing system. Baseline configurations include for example, information about manufacturing system components (e.g. software license information, software version numbers, HMI and other ICS component applications, software, operating systems), current version numbers and patch information on operating systems and applications; and configuration settings/parameters), network topology, and the logical placement of those components within the system architecture. Configure the manufacturing system to provide only essential capabilities. Review the baseline configuration and disable unnecessary capabilities.	These subcategory requirements can be met by implementing solutions that provide the Systems Development Lifecycle Management, Configuration Management, Baseline Establishment, Change Control, Configuration Backups, and Ports and Services Lockdown technical capabilities. Potential solutions for meeting these subcategory requirements include: Open-AudIT, LANSweeper, Spiceworks, OCSinventory-ng, Microsoft Excel (Manual), I-doit, Salt, Puppet, Ansible, GRASSMARLIN, Wireshark, Nmap and Native operating system/device capabilities Solutions that were implemented in use cases: Open-AudIT Microsoft Excel GRASSMARLIN Wireshark Native operating system/device capabilities
		PR.IP-2	Low Manage the manufacturing system using a system development life cycle that includes security considerations. Include security requirements into the acquisition process of the manufacturing system and its components.	These subcategory requirements can be met by implementing solutions that provide the Systems Development Lifecycle Management technical capability. Potential solutions for meeting these subcategory requirements include: Open-AudIT, LANSweeper, Spiceworks, OCSinventory-ng, MS Excel (Manual) Solutions that were implemented in use cases: Open-AudIT

Function	Category	Subcategory	Manufacturing Profile	Implementation Overview
	Information	PR.IP-3	Employ configuration change control for the manufacturing system and its components. Conduct security impact analyses in connection with change control reviews.	Some of these subcategory requirements can be met by implementing solutions that provide the Change Control technical capability. Potential solutions for meeting these subcategory requirements include: Open-AudIT, GRASSMARLIN, Wireshark, I-doit, Salt, Puppet, Ansible. Solutions that were implemented in use cases: Open-AudIT GRASSMARLIN Wireshark Some of these subcategory requirements can be met by developing policies and Procedures in the Change Control section of the Operating Procedures document.
PROTECT	Protection Processes and Procedures (PR.IP)	PR.IP-4	Low Conduct and maintain backups for manufacturing system data. Manufacturing system data includes for example software, configurations and settings, documentation, system configuration data including computer configuration backups, application configuration backups, operational control limits, control bands and set points for pre-incident operation for all ICS programmable equipment	These subcategory requirements can be met by implementing solutions that provide the Configuration Management, Change Control, Configuration Backups, Data Backup, and Data Replication technical capabilities. Potential solutions for meeting these subcategory requirements include: Open-AudIT, I-doit, Salt, Puppet, Ansible, Veeam Backup and Replication, Bacula Systems, Clonezilla, Commvault Backup & Recovery, Redo backup, and Native operating system/device capabilities. Solutions that were implemented in use cases: Open-AudIT Veeam Backup and Replication Native operating system/device capabilities.

Function	Category	Subcategory	Manufacturing Profile	Implementation Overview
		PR.IP-5	Low Define, implement, and enforce policy and regulations regarding emergency and safety systems, fire protection systems, and environment controls for the manufacturing system. Fire suppression mechanisms should take the manufacturing environment into account (e.g., water sprinkler systems could be hazardous in specific environments).	These subcategory requirements can be met by developing policies and procedures in the Fire and Safety Regulations section of the Security Program document.
PROTECT	Information Protection Processes and Procedures (PR.IP)	PR.IP-6	Ensure that manufacturing system data is destroyed according to policy. Apply nondestructive sanitization techniques to portable storage devices connecting to the manufacturing system.	These subcategory requirements can be met by implementing solutions that provide the Systems Development Lifecycle Management and Media Sanitization technical capabilities Potential solutions for meeting these subcategory requirements include: Open-AudIT, LANSweeper, Spiceworks, OCSinventory-ng, AlienVault OSSIM, MS Excel (Manual), media sanitization tools. Solutions that were implemented in use cases: Open-AudIT DBAN
		PR.IP-7	Low Incorporate improvements derived from the monitoring, measurements, assessments, and lessons learned into protection process revisions. Ensure that the security plan for the manufacturing system facilitates the review, testing, and continual improvement of the security protection processes. Low Collaborate and share information about manufacturing system related security incidents and mitigation measures with designated sharing	These subcategory requirements can be met by developing policies and procedures in the Periodic Reevaluation of the Program section of the Security Program document. These subcategory requirements can be met by developing policies and procedures in the Incident Response Policy section of the Incident Response document.
		PR.IP-8	partners. Employ automated mechanisms where feasible to assist in information collaboration.	

Function	Category	Subcategory	Manufacturing Profile	Implementation Overview
		PR.IP-9	Low Develop and maintain response and recovery plans that identify essential functions and associated contingency requirements, as well as providing a roadmap for implementing incident response. Plans should incorporate recovery objectives, restoration priorities, metrics, contingency roles, personnel assignments and contact information. Address maintaining essential functions despite system disruption, and the eventual restoration of the manufacturing system. Define incident types, resources and management support needed to effectively maintain and mature the incident response and contingency capabilities.	These subcategory requirements can be met by developing policies and procedures in the Incident Response Plan and Incident Recovery Plan documents.
		PR.IP-10	Low Review response and recovery plans to determine the effectiveness of the plans, and the readiness to execute the plans.	These subcategory requirements can be met by developing policies and procedures in the Incident Management section of the Security Program document.
PROTECT	Information Protection Processes and Procedures	PR.IP-11	Low Develop and maintain a personnel security program for the manufacturing system. Personnel security program should include policy, position risk designations, personnel screening, terminations and transfers, access agreements, third-party roles and responsibilities, and personnel sanctions.	These subcategory requirements can be met by developing policies and procedures in the Security Program document.
	(PR.IP)	PR.IP-12	Establish and maintain a process that allows continuous review of vulnerabilities, and defines strategies to mitigate them. Identify where manufacturing system vulnerabilities may be exposed to adversaries.	These subcategory requirements can be met by developing policies and procedures in the Vulnerability Management section of the Procedures document.

Function	Category	Subcategory	Manufacturing Profile	Implementation Overview
PROTECT	Maintenance (PR.MA)	PR.MA-1	Low Schedule, perform, document and review records of maintenance and repairs on manufacturing system components. Establish a process for maintenance personnel authorization, and escort non-authorized maintenance personnel. Verify impacted security controls following maintenance or repairs.	Implementation Overview Some of these subcategory requirements can be met by implementing solutions that provide the Configuration Management, Change Control, Credential Management, Authentication and Authorization, Maintenance Tracking, and Physical Access Control technical capabilities. Potential solutions for meeting these subcategory requirements include: Open-AudIT, I-doit, Salt, Puppet, Ansible, GRASSMARLIN, Wireshark, Microsoft Active Directory, FreeIPA, OCSinventory-ng, Fiix, Freshservice, and Microsoft Excel. Solutions that were implemented in use cases: Open-AudIT Microsoft Excel GRASSMARLIN Wireshark Microsoft Active Directory Some of these subcategory requirements can be met by developing policies and procedures in the Physical Security and System Maintenance section of the Security Policy document.

Function	Category	Subcategory	Manufacturing Profile	Implementation Overview
PROTECT	Maintenance (PR.MA)	PR.MA-2	Enforce approval requirements, control, and monitoring, of remote maintenance activities. Employ strong authenticators, record keeping, and session termination for remote maintenance.	Some of these subcategory requirements can be met by implementing solutions that provide the Secure Remote Access, Credential Management, Authentication and Authorization, Network Monitoring, System Use Monitoring, and Maintenance Tracking capabilities. Potential solutions for meeting these subcategory requirements include: VPN, Remote desktop, Microsoft Active Directory, FreeIPA, OCSinventory-ng, Fiix, Freshservice, Microsoft Excel, and Native operating system/device capabilities. Solutions that were implemented in use cases: Cisco AnyConnect VPN TeamViewer Microsoft Active Directory Microsoft Excel Native operating system/device capabilities. Some of these subcategory requirements can be met by developing policies and procedures in the Remote Maintenance and System Maintenance section of the Security Policy document
	Protective Technology (PR.PT)	PR.PT-1	Generate audit records containing information that establishes what type of event occurred, when the event occurred, where the event occurred, the source of the event, the outcome of the event, and the identity of any individuals or manufacturing components associated with the event. Generate time stamps from an internal system clock that is mapped to Coordinated Universal Time (UTC) or Greenwich Mean Time (GMT). Enable authorized individuals to extend audit capabilities when required by events.	These subcategory requirements can be met by implementing solutions that provide the Time Synchronization, Physical Access Monitoring and Event Logging technical capabilities. Potential solutions for meeting these subcategory requirements include: Native operating system/device capabilities, Electronic Access Control System, Sign in/out sheets, cameras, Graylog, Alienvault – OSSIM, SIEMonster Solutions that were implemented in use cases: Native operating system/device capabilities Electronic Access Control System Sign in/out sheets Graylog

Function	Category	Subcategory	Manufacturing Profile	Implementation Overview
		PR.PT-2	Low Employ safeguards to restrict the use of portable storage devices.	These subcategory requirements can be met by implementing solutions that provide the Media Protection technical capability. Potential solutions for meeting these subcategory requirements include: USB Port Locks, Native operating system/device capabilities. Solutions that were implemented in use cases: USB Port Locks
PROTECT	Protective Technology (PR.PT)	PR.PT-3	Low Configure the manufacturing system to provide only essential capabilities	These subcategory requirements can be met by implementing solutions that provide the Authentication and Authorization, and Ports and Services Lockdown technical capabilities. Potential solutions for meeting these subcategory requirements include: Microsoft Active Directory, FreeIPA, Nmap, Native operating system/device capabilities Solutions that were implemented in use cases: Microsoft Active Directory Native operating system/device capabilities
		<u>PR.PT-4</u>	Low Monitor and control communications at the external boundary and at key internal boundaries within the manufacturing system.	These subcategory requirements can be met by implementing solutions that provide the Network Boundary Protection, Authentication and Authorization, and Network Monitoring technical capabilities. Potential solutions for meeting these subcategory requirements include: firewalls, Security Onion, SNORT, Suricata, Zeek Network Security Monitor, Microsoft Active Directory, FreeIPA Solutions that were implemented in use cases: Microsoft Active Directory Security Onion Firewalls

Function	Category	Subcategory	Manufacturing Profile	Implementation Overview
		DE.AE-1	Ensure that a baseline of network operations and expected data flows for the manufacturing system is developed, documented, and maintained to detect events.	These subcategory requirements can be met by implementing solutions that provide the Baseline Establishment and Map Data Flows technical capabilities. Potential solutions for meeting these subcategory requirements include: Open-AudIT, GRASSMARLIN, Wireshark, I-doit, Salt, Puppet, Ansible, Microsoft Visio, and Ntopng Solutions that were implemented in use cases: Open-AudIT GRASSMARLIN Wireshark Microsoft Visio
DETECT	Anomalies and Events (DE.AE)	DE.AE-2	Review and analyze detected events within the manufacturing system to understand attack targets and methods.	These subcategory requirements can be met by implementing solutions that provide the Forensics technical capability Potential solutions for meeting these subcategory requirements include: Graylog, Wireshark, Security Onion, Zeek Network Security Monitor, CAINE (Computer Aided Investigative Environment) Solutions that were implemented in use cases: Graylog Wireshark Security Onion
		DE.AE-3	Ensure that event data is compiled across the manufacturing system using various sources such as event reports, audit monitoring, network monitoring, physical access monitoring, and user/administrator reports.	These subcategory requirements can be met by implementing solutions that provide the Event Logging technical capability Potential solutions for meeting these subcategory requirements include: Graylog, Alienvault – OSSIM, SIEMonster Solutions that were implemented in use cases: Graylog

Function	Category	Subcategory	Manufacturing Profile	Implementation Overview
	Anomalies and Events (DE.AE)	DE.AE-4	Low Determine negative impacts to manufacturing operations, assets, and individuals resulting from detected events, and correlate with risk assessment outcomes.	These subcategory requirements can be met by developing policies and procedures in the Event Impacts section of the Procedures document
		DE.AE-5	Low Define incident alert thresholds for the manufacturing system.	Some of these subcategory requirements can be met by developing policies and procedures in the Incident Alert Thresholds section of the Incident Response document
DETECT	Security Continuous Monitoring (DE.CM)	DE.CM-1	Conduct ongoing security status monitoring of the manufacturing system network to detect defined cybersecurity events and indicators of potential cybersecurity events. Detect unauthorized local, network, and remote connections, and identify unauthorized use of the manufacturing system. Generate audit records for defined cybersecurity events. Monitor network communications at the external boundary of the system and at key internal boundaries within the system. Heighten system monitoring activity whenever there is an indication of increased risk.	Some of these subcategory requirements can be met by implementing solutions that provide the Network Boundary Protection, Network Monitoring, and Event Logging technical capabilities. Potential solutions for meeting these subcategory requirements include: firewalls, Security Onion, SNORT, Suricata, Zeek Network Security Monitor Graylog, Alienvault – OSSIM, SIEMonster Solutions that were implemented in use cases: Firewalls Security Onion Graylog Some of these subcategory requirements can be met by developing policies and procedures in the Continuous Monitoring section of the Security Policy document
		DE.CM-2	Conduct ongoing security status monitoring of the manufacturing system facility to detect physical security incidents.	These subcategory requirements can be met by implementing solutions that provide the Physical Access Monitoring technical capability Potential solutions for meeting these subcategory requirements include: electronic access control systems, cameras, Sign in/out sheets Solutions that were implemented in use cases: Electronic access control system Sign in/out sheet

Function	Category	Subcategory	Manufacturing Profile	Implementation Overview
		DE.CM-3	Conduct security status monitoring of personnel activity associated with the manufacturing system. Enforce software usage and installation restrictions.	These subcategory requirements can be met by implementing solutions that provide the Authentication and Authorization, System Use Monitoring, and Physical Access Monitoring technical capabilities. Potential solutions for meeting these subcategory requirements include: Microsoft Active Directory, FreeIPA, Symantec Endpoint Protection, Native operating system/device capabilities, electronic access control systems, cameras, Sign in/out sheets Solutions that were implemented in use cases: Active Directory Symantec Endpoint Protection Native operating system/device capabilities Electronic access control system Sign in/out sheet
DETECT	Security Continuous Monitoring (DE.CM)	DE.CM-4	Deploy malicious code protection mechanisms throughout the manufacturing system where safe and feasible to detect and eradicate malicious code. Update malicious code protection mechanisms whenever new releases are available in accordance with the configuration management policy and procedures for the manufacturing system.	These subcategory requirements can be met by implementing solutions that provide the Anti-virus/malware and Vulnerability Management technical capabilities. Potential solutions for meeting these subcategory requirements include: Symantec Endpoint Protection, ClamAV, NamicSoft, OpenVAS, Tenable Nessus Solutions that were implemented in use cases: Symantec Endpoint Protection NamicSoft
			Low	N/A
		DE.CM-5	None	

Function	Category	Subcategory	Manufacturing Profile	Implementation Overview
		DE.CM-6	Conduct ongoing security status monitoring of external service provider activity on the manufacturing system. Detect defined cybersecurity events and indicators of potential cybersecurity events from external service providers. Monitor compliance of external providers with personnel security policies and procedures, and contract security requirements.	These subcategory requirements can be met by implementing solutions that provide the Network Monitoring and Event Logging technical capabilities. Potential solutions for meeting these subcategory requirements include: Security Onion, SNORT, Suricata, Zeek Network Security Monitor, Graylog, Alienvault – OSSIM, SIEMonster Solutions that were implemented in use cases: Security Onion Graylog
DETECT	Security Continuous Monitoring (DE.CM)	DE.CM-7	Conduct ongoing security status monitoring on the manufacturing system for unauthorized personnel, connections, devices, access points, and software. Monitor for system inventory discrepancies. Deploy monitoring devices strategically within the manufacturing system to collect essential information to detect specific events of interest.	These subcategory requirements can be met by implementing solutions that provide the Hardware Inventory, Software Inventory, Systems Development Lifecycle Management, Baseline Establishment, Change Control, and Network Monitoring technical capabilities. Potential solutions for meeting these subcategory requirements include: Open-AudIT, LANSweeper, Spiceworks, OCSinventory-ng, AlienVault OSSIM, Microsoft Excel (Manual), I-doit, Salt, Puppet, Ansible, GRASSMARLIN, Wireshark, Security Onion, SNORT, Suricata, Zeek Network Security Monitor Solutions that were implemented in use cases: Open-AudIT GRASSMARLIN Wireshark Microsoft Excel Security Onion

Function	Category	Subcategory	Manufacturing Profile	Implementation Overview
DETECT	Security Continuous Monitoring (DE.CM)	DE.CM-8	Conduct vulnerability scans on the manufacturing system where safe and feasible. Include analysis, remediation, and information sharing in the vulnerability scanning process. Employ control system-specific vulnerability scanning tools and techniques where safe and feasible. Active vulnerability scanning, which introduces network traffic, is used with care on manufacturing systems to ensure that system functions are not adversely impacted by the scanning process.	Some of these subcategory requirements can be met by implementing solutions that provide the Vulnerability Scanning capability. Potential solutions for meeting these subcategory requirements include: Tenable Nessus, OpenVAS, AlienVault OSSIM Solutions that were implemented in use cases: Tenable Nessus Some subcategory requirements can be met by developing policies and procedures in the Vulnerability Management Process section of the Security Procedures document
		DE.DP-1	Low Define roles and responsibilities for detection activities on the manufacturing system and ensure accountability.	These subcategory requirements can be met by developing policies and procedures in the Role-based Security Responsibilities section of the Security Policy document.
		DE.DP-2	Low Conduct detection activities in accordance with applicable federal and state laws, industry regulations and standards, policies, and other applicable requirements.	These subcategory requirements can be met by developing policies and procedures in the Continuous Monitoring section of the Security Policy document.
	Detection Processes (DE.DP)	DE.DP-3	Low, Moderate and High Validate that event detection processes are operating as intended.	These subcategory requirements can be met by implementing solutions that provide the Event Logging technical capability Potential solutions for meeting these subcategory requirements include: Graylog, Alienvault – OSSIM, SIEMonster Solutions that were implemented in use cases: Graylog

Function	Category	Subcategory	Manufacturing Profile	Implementation Overview
DETECT	Detection Processes (DE.DP)	DE.DP-4	Low Communicate event detection information to defined personnel. Event detection information includes for example, alerts on atypical account usage, unauthorized remote access, wireless connectivity, mobile device connection, altered configuration settings, contrasting system component inventory, use of maintenance tools and nonlocal maintenance, physical access, temperature and humidity, equipment delivery and removal, communications at the information system boundaries, use of mobile code, use of VoIP, and malware disclosure.	These subcategory requirements can be met by developing policies and procedures in the Continuous Monitoring section of the Security Policy document.
		DE.DP-5	Low Incorporate improvements derived from the monitoring, measurements, assessments, and lessons learned into detection process revisions. Ensure the security plan for the manufacturing system provides for the review, testing, and continual improvement of the security detection processes.	These subcategory requirements can be met by developing policies and procedures in the Incident Management and Periodic Reevaluation of the Program section of the Security Program document.
	Response Planning (RS.RP)	RS.RP-1	Low Execute the response plan during or after a cybersecurity event on the manufacturing system.	These subcategory requirements can be met by developing policies and procedures in the Purpose section of the Incident Response document.
RESPOND	Communications (RS.CO)	<u>RS.CO-1</u>	Ensure personnel understand objectives, restoration priorities, task sequences and assignment responsibilities for event response.	These subcategory requirements can be met by developing policies and procedures in the Incident Response Policy section of the Incident Response document.

Function	Category	Subcategory	Manufacturing Profile	Implementation Overview
	Communications (RS.CO)	RS.CO-2	Employ prompt reporting to appropriate stakeholders for cybersecurity events on the manufacturing system. Ensure that cybersecurity events on the manufacturing system are reported consistent with the response plan.	These subcategory requirements can be met by developing policies and procedures in the Guidelines for Reporting to Stake Holders section of the Incident Response document.
		RS.CO-3	Low Share cybersecurity incident information with relevant stakeholders per the response plan.	These subcategory requirements can be met by developing policies and procedures in the Incident Response Policy section of the Incident Response document.
RESPOND		RS.CO-4	Low Coordinate cybersecurity incident response actions with all relevant stakeholders. Stakeholders for incident response include for example, mission/business owners, manufacturing system owners, integrators, vendors, human resources offices, physical and personnel security offices, legal departments, operations personnel, and procurement offices.	These subcategory requirements can be met by developing policies and procedures in the Incident Response Policy section of the Incident Response document.
		RS.CO-5	Share cybersecurity event information voluntarily, as appropriate, with industry security groups to achieve broader cybersecurity situational awareness. For example, the DHS National Cybersecurity & Communications Integration Center (NCCIC) [6] serves as a centralized location where operational elements involved in cybersecurity and communications reliance are coordinated and integrated. The Industrial Control Systems Cyber Emergency Response Team (ICS-CERT) [7] collaborates with international and private sector Computer Emergency Response Teams (CERTs) to share control systems-related cybersecurity incidents and mitigation measures.	These subcategory requirements can be met by developing policies and procedures in the Continuous Monitoring section of the Security Policy document.

Function	Category	Subcategory	Manufacturing Profile	Implementation Overview
	Analysis (RS.AN)	RS.AN-1	Low Investigate cybersecurity-related notifications generated from detection systems.	These subcategory requirements can be met by developing policies and procedures in the Response section of the Security Procedures document and Incident Response Policy section of the Incident Response Plan document.
RESPOND		RS.AN-2	Low Understand the full implication of the cybersecurity incident based on thorough investigation and analysis results. Correlate detected event information and incident responses with risk assessment outcomes to achieve perspective on incident impact across the organization.	These subcategory requirements can be met by developing policies and procedures in the Incident Response Policy section of the Incident Response Plan document.
		RS.AN-3	Low Conduct forensic analysis on collected cybersecurity event information to determine root cause.	These subcategory requirements can be met by implementing solutions that provide the Event Logging and Forensics technical capabilities. Potential solutions for meeting these subcategory requirements include: Graylog, Wireshark, Zeek Network Security Monitor, CAINE (Computer Aided Investigative Environment), Alienvault – OSSIM, SIEMonster, Security Onion Solutions that were implemented in use cases: Graylog Wireshark Security Onion
		RS.AN-4	Low Categorize cybersecurity incidents according to level of severity and impact consistent with the response plan.	These subcategory requirements can be met by developing policies and procedures in the Categories of Incidents section of the Incident Response Plan document.

Function	Category	Subcategory	Manufacturing Profile	Implementation Overview
RESPOND	Mitigation (RS.MI)	<u>RS.MI-1</u>	Low Contain cybersecurity incidents to minimize impact on the manufacturing system.	These subcategory requirements can be met by developing policies and procedures in the Incident Response Workflow section of the Incident Response Plan document.
		<u>RS.MI-2</u>	Low Mitigate cybersecurity incidents occurring on the manufacturing system.	These subcategory requirements can be met by implementing solutions that provide the Incident Management technical capability Potential solutions for meeting these subcategory requirements include: Sandia Cyber Omni Tracker (SCOT), The Hive Project, Request Tracker Incident Response (RTIR) Solutions that were implemented in use cases: The Hive Project
		RS.MI-3	Ensure that vulnerabilities identified while responding to a cybersecurity incident are mitigated or documented as accepted risks.	These subcategory requirements can be met by implementing solutions that provide the Vulnerability Management and Incident Management technical capabilities. Potential solutions for meeting these subcategory requirements include: NamicSoft, OpenVAS, Tenable Nessus, AlienVault OSSIM, Sandia Cyber Omni Tracker (SCOT), The Hive Project, Request Tracker Incident Response (RTIR) Solutions that were implemented in use cases: NamicSoft The Hive Project

Function	Category	Subcategory	Manufacturing Profile	Implementation Overview
		RS.IM-1	Low Incorporate lessons learned from ongoing incident handling activities into incident response procedures, training, and testing, and implement the resulting changes accordingly.	These subcategory requirements can be met by developing policies and procedures in the Incident Response Policy section of the Incident Response document.
RESPOND	Improvements (RS.IM)	RS.IM-2	Low Update the response plans to address changes to the organization, manufacturing system, attack vectors, or environment of operation and problems encountered during plan implementation, execution, or testing. Updates may include, for example, responses to disruptions or failures, and predetermined procedures. Enable a process for the response plan to evolve to reflect new threats, improved technology, and lessons learned.	These subcategory requirements can be met by developing policies and procedures in the Incident Response Policy section of the Incident Response document.
	Recovery Planning (RC.RP)	RC.RP-1	Low Execute the recovery plan during or after a cybersecurity incident on the manufacturing system. Restore the manufacturing system within a predefined time-period from configuration-controlled and integrity-protected information representing a known, operational state for the components.	These subcategory requirements can be met by developing policies and procedures in the Objectives, and RPO and RTO Targets section of the Recovery Plan document.
RECOVER	Improvements (RC.IM)	RC.IM-1	Low Incorporate lessons learned from ongoing recovery activities into system recovery procedures, training, and testing, and implement the resulting changes accordingly.	These subcategory requirements can be met by developing policies and procedures in the Plan Testing and Maintenance section of the Recovery Plan document.

Function	Category	Subcategory	Manufacturing Profile	Implementation Overview
RECOVER	Improvements (RC.IM)	RC.IM-2	Low Update the recovery plan to address changes to the organization, manufacturing system, or environment of operation and problems encountered during plan implementation, execution, or testing. Ensure that updates are integrated into the recovery plans.	These subcategory requirements can be met by developing policies and procedures in the Plan Testing and Maintenance section of the Recovery Plan document.
		RC.CO-1	Low Centralize and coordinate information distribution, and manage the public facing representation of the organization. Public relations management may include, for example, managing media interactions, coordinating and logging all requests for interviews, handling and 'triaging' phone calls and e-mail requests, matching media requests with appropriate and available internal experts who are ready to be interviewed, screening all of information provided to the media, ensuring personnel are familiar with public relations and privacy policies.	These subcategory requirements can be met by developing policies and procedures in the Communications section of the Recovery Plan document.
	Communications (RC.CO)	RC.CO-2	Low Employ a crisis response strategy to protect against negative impact and repair organizational reputation. Crisis response strategies include, for example, actions to shape attributions of the crisis, change perceptions of the organization in crisis, and reduce the negative effect generated by the crisis.	These subcategory requirements can be met by developing policies and procedures in the Communications section of the Recovery Plan document.
		RC.CO-3	Low Communicate recovery activities to all relevant stakeholders, and executive and management teams.	These subcategory requirements can be met by developing policies and procedures in the Communication section of the Recovery Plan document.

8. Laboratory Environment Overview

This section provides details on the laboratory environment (i.e., lab), located on the NIST main campus in Gaithersburg, Maryland. The lab contains a shared infrastructure of networked servers, measurement tools, industrial robots, hardware-in-the-loop simulators, and other technologies to support the Manufacturing Profile implementation on the two manufacturing systems: a Process Control System (PCS) [12] and a Collaborative Robotics System (CRS) [11]. The PCS and CRS employ real-world industrial hardware (e.g., programmable logic controllers), networking devices, and protocols to emulate a process and discrete manufacturing system, respectively. Further details on two systems are described in Section 8.1 and Section 8.2.

The network infrastructure, shown in Figure 8-1, is used for many research functions including: testing, deployment, and hosting of cybersecurity tools, measurement systems for network traffic, creation and manipulation of network traffic for inducing anomalous network activity, and archival storage of experiment data. A virtualization environment was implemented to support the numerous cybersecurity technologies and tools required for the implementation.

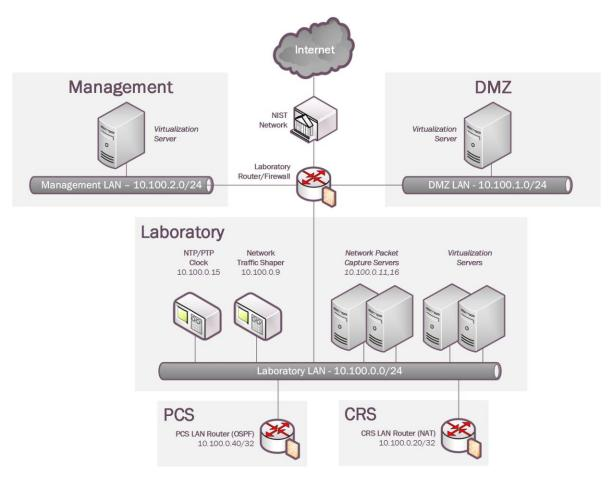


Figure 8-1 Lab Network Infrastructure

The lab network infrastructure is separated into three independent network zones: Management zone, DMZ (Demilitarized Zone), and Laboratory zone. The Management zone contains hosts

- that are used to manage the numerous laboratory devices (e.g., network hardware, virtualization
- servers). The DMZ zone contains hosts that perform data-sharing functions between the lab
- network and the top-level network (in this case, the NIST Network). And the Laboratory zone
- 1188 contains the shared measurement servers and tools, and a virtualization infrastructure for hosting
- 1189 cybersecurity tools.
- 1190 Attached to the Laboratory zone are the local PCS and CRS networks, which operate
- independently of each other. The PCS network accesses the Laboratory LAN using the Open
- Shortest Path First (OSPF) routing protocol, and the CRS access the Laboratory LAN using
- 1193 Dynamic Network Address Translation (Dynamic NAT).
- 1194 A dedicated network packet capture server is provided for both the PCS and CRS. Packets are
- captured using two methods: packet mirroring, and bump-in-the-wire network probes. Packet
- mirroring involves configuring network devices (e.g., routers, switches) to duplicate and forward
- the packet to another port. Network probes perform a similar function, but they must be
- physically connected to the network cable. In the lab, mirrored packets are aggregated into two
- streams (one containing PCS traffic, and the other containing CRS traffic) using a packet broker.
- Network traffic from the aggregator and network probes terminate at the network packet capture
- servers, where they are buffered, stored, and later processed to calculate the metrics and KPI
- required for experimental analysis.

8.1 Process-based Manufacturing System

- 1204 The Process Control System emulates an industrial continuous manufacturing system, a
- manufacturing process to produce or process materials continuously, where the materials are
- moving, going through chemical reactions, or undergoing mechanical or thermal treatment
- 1207 continuously. Continuous manufacturing usually implies a 24x7 operation with infrequent
- maintenance shutdowns and is contrasted with batch manufacturing. Examples of continuous
- manufacturing systems include chemical production, oil refining, natural gas processing, and
- waste water treatment.

- 1211 The system uses the Tennessee Eastman challenge problem [9] a real-world industrial chemical
- manufacturing process, as the simulation model for the chemical reaction. The system integrates
- the control algorithm developed by Ricker [10] to control the simulated chemical reaction. With
- the use of widely deployed industrial hardware like programmable logic controllers (PLCs) and
- industrial network switches as part of the control loop, this system emulates a complete setup of
- a continuous chemical manufacturing system. This hardware-in-the-loop setup allows the testbed
- to measure the performance of the manufacturing system using real-world industrial hardware
- devices, while the chemical manufacturing process is simulated in software.



Figure 8-2 PCS System

1222 1223

8.1.1 Control System Operation

- 1224 The Process Control System includes a software simulator to emulate the Tennessee Eastman 1225 chemical reaction process. The simulator is written in C code and is executed on a Windows 7 1226 based computer. In addition, the system includes a Programmable Logic Controller (PLC), a 1227 software controller implemented in MATLAB, a human-machine interface (HMI), an Object 1228 Linking and Embedding for Process Control (OPC) Data Access (DA) server, a Data Historian, 1229 an engineering workstation, and several virtual Local Area Network (LAN) switches and 1230 network routers. The Process Control System is housed in a 19-inch rack system, shown in 1231 Figure 8-2. 1232 The Tennessee Eastman Plant Simulator requires a controller to provide a control loop in order
- The Tennessee Eastman Plant Simulator requires a controller to provide a control loop in order to operate continuously. A decentralized controller implemented in Simulink, developed by Ricker [10] is used as the process controller. The Ricker implementation matches the Plant Simulator accurately, and the controller is a separate software process that runs on a separate computer from the Plant Simulator.
- 1237 To provide communication between the Plant Simulator and the Controller, a hardware
 1238 Programmable Logic Controller (PLC) with industrial network protocol capability is used. The
 1239 industrial protocol is used to communicate between the Plant Simulator and the PLC. The Plant
 1240 Simulator sends its sensor information to the Controller, and the Controller algorithm uses the
 1241 sensor inputs to compute the desired values of the actuators and sends them back to the Plant
 1242 Simulator.

1244 1245 1246 1247 1248 1249 1250	In the Plant Simulator computer, a multi-node DeviceNet card was installed. DeviceNet is a common industrial protocol used in the automation industry to exchange data between control devices. The multi-node card allows a single hardware device to emulate multiple virtual DeviceNet nodes. In our case, each sensor and actuator point is a dedicated node. Therefore, 53 virtual nodes (41 for sensors and 12 for actuators) were configured in the system. A software interface was developed to send and receive sensor and actuator values between the Plant Simulator and the PLC through DeviceNet.
1251 1252 1253 1254 1255	An OPC DA Server is running in a Windows 7 computer, acting as the main data gateway for the PLC. The PLC communicates to the OPC DA server to update and retrieve all the sensor and actuator information, respectively. This sensor and actuator information is also known as a "tag" in PLC terminology. The Controller has a MATLAB Simulink interface that communicates with the OPC DA server directly.
1256 1257 1258 1259 1260	A Human-Machine Interface (HMI) and a Data Historian are implemented in the system. The HMI provides a graphical user interface to present information to an operator or user about the state of the process. The Data Historian serves as the main database to record all the process sensor and actuator information. Both HMI and Data Historian have built-in interfaces to establish connections to the OPC DA to access all the process information.
1261 1262	An engineering workstation is used in the system for engineering support, such as PLC development and control, HMI development and deployment, and Data Historian data retrieval.
1263	8.1.2 Network Architecture
1264 1265 1266 1267	The Process Control System network is segmented from the main Testbed network by a boundary router. The router is using a dynamic routing protocol, Open Shortest Path First (OSPF), to communicate with the main tested router. The network architecture is shown in Figure 8-3.
1268	All network traffic needs to go through the boundary router to access the main testbed network.
1269 1270 1271	There are two virtual network segments in the system. Each network is managed by an Ethernet switch. The HMI and the Controller are in virtual network VLAN-1, while the Plant Simulator, Data Historian, OPC DA Server, and PLC are in virtual network VLAN-2.
1272 1273 1274 1275	VLAN-1 simulates a central control room environment that the HMI and the controllers are virtually located in the same network segment. VLAN-2 simulates the process operation environment which typically consists of the operating plant, PLCs, OPC server, and the Data Historian.
1276	

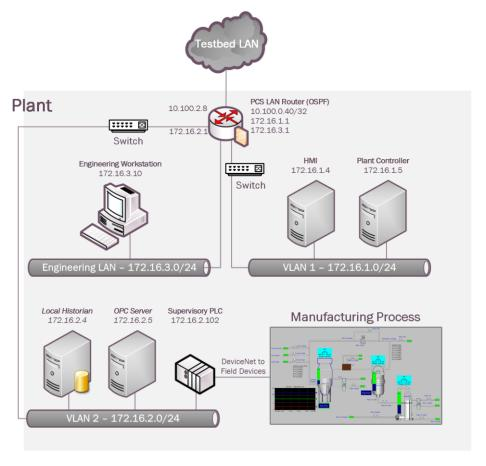



Figure 8-3 PCS Network Architecture

8.2 Discrete-based Manufacturing System

The CRS workcell, shown in Figure 8-4 contains two robotic arms that perform a material handling process called machine tending [11]. Robotic machine tending utilizes robots to interact with machinery, performing physical operations a human operator would normally perform (e.g., loading and unloading of parts in a machine, opening and closing of machine doors, activating operator control panel buttons, etc.).



1288

1296

Figure 8-4 The CRS workcell in standby, waiting for the operator to initiate the manufacturing process. The operator control panel is visible at the top of the figure.

- A human operator interfaces with the workcell through a human-machine interface (HMI) and a control panel external to the work area.
- 1291 The workcell was designed and constructed to be reconfigurable, allowing numerous types of
- operational methodologies, network topologies, and industrial networking protocols to be
- investigated. The two robots collaborate to transport parts through the manufacturing process, as
- 1294 a single robot cannot physically reach all four stations. Having two robots also increases
- workcell efficiency.

8.2.1 Control System Operation

- Parts are moved by the robot arms through four simulated machining operations, known as
- stations. Each station is comprised of: a fixture for holding the part, an infrared proximity sensor
- for detecting the part, a single board computer simulating the actions and communications of a
- typical machining center, and a liquid crystal display (LCD) for displaying the operational status
- of the station. The stations communicate with the supervisory programmable logic controller
- 1302 (PLC) over the workcell local area network (LAN). The supervisory PLC monitors and controls
- all aspects of the manufacturing process.
- Manufacturing data from the four machining stations are used by the PLC to determine which
- operations (known as *jobs*) the robots must perform to keep the parts moving through the
- 1306 sequential manufacturing process. The PLC also communicates with the HMI for operator
- visibility and control.
- The workcell is supported by a shared infrastructure of networked servers, measurement tools,
- and other technologies. The infrastructure is used for many research functions including: testing,
- deployment, and hosting of cybersecurity tools; measurement and packet capture systems for

network traffic; creation and manipulation of network traffic for inducing anomalous network activity; and archival storage of experiment data. A virtualized server infrastructure was installed to support the numerous cybersecurity technologies and tools required for the implementation.

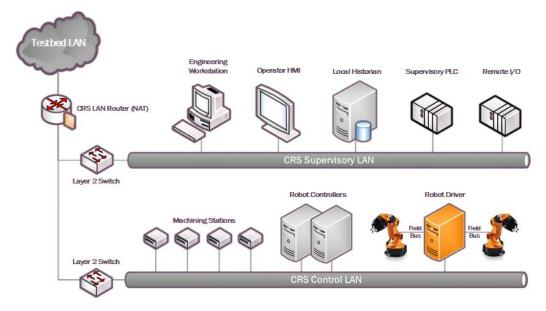


Figure 8-5 Robotic Assembly CRS Network

8.2.2 Network Architecture

The CRS network, shown in Figure 8-5, is hierarchically architected, separating the devices performing supervisory functions from the devices controlling the manufacturing process. The workcell top-level router is a Siemens RUGGEDCOM RX1510, and provides firewall capabilities for rule-based allowance and restriction of network traffic. The router is connected to the Testbed LAN using network address translation (NAT). Layer 2 network traffic for the Supervisory LAN is handled by a Netgear GS724T managed Ethernet switch, and network traffic for the Control LAN is handled by a Siemens i800 managed Ethernet switch.

The router and network switches are configured to mirror all incoming network traffic to a packet capture server located in the measurement rack. In-line (i.e., *bump-in-the-wire*) network taps are located at the PLC, HMI, and Station 1 to provide dedicated forwarding of all incoming and outgoing network traffic to the packet capture server.

All manufacturing process-based network communications utilize the Modbus TCP industrial network protocol, and all network traffic between the robot controllers and robot drivers utilize the Robot Operating System's (ROS) native transport protocols TCPROS and UDPROS.

1331	Appendix A	- Acronyms and Abbreviations		
1332	Selected acronyms and abbreviations used in in this document are defined below.			
1333	CAN	Controller Area Network		
1334	CSF	Cybersecurity Framework		
1335	FIPS	Federal Information Processing Standards		
1336	HMI	Human Machine Interface		
1337	ICS	Industrial Control System		
1338	ICS-CERT	Industrial Control Systems Cyber Emergency Response Team		
1339	IEC	International Electrotechnical Commission		
1340	ISA	The International Society of Automation		
1341	IT	Information Technology		
1342	LAN	Local Area Network		
1343	NCCIC	National Cybersecurity & Communications Integration Center		
1344	NIST	National Institute of Standards and Technology		
1345	OT	Operational Technology		
1346	PLC	Programmable Logic Controller		
1347	TCPROS	TCP based Robot Operating System protocol		
1348	UDPROS	TCP based Robot Operating System protocol		
1349	US-CERT	United States Computer Emergency Readiness Team		
1350	VPN	Virtual Private Network		

1351 Appendix B - Glossary

- 1352 Selected terms used in in this document are defined below.
- 1353 **Actuator** A device for moving or controlling a mechanism or system. It is operated by a source
- of energy, typically electric current, hydraulic fluid pressure, or pneumatic pressure, and converts
- that energy into motion. An actuator is the mechanism by which a control system acts upon an
- environment. The control system can be simple (a fixed mechanical or electronic system),
- software-based (e.g. a printer driver, robot control system), or a human or other agent. [800-82]

1358

Business/Mission Objectives - Broad expression of business goals. Specified target outcome for business operations.

1361

Category - The subdivision of a Function into groups of cybersecurity outcomes closely tied to programmatic needs and particular activities.

1364

1365 **Critical Infrastructure -** Essential services and related assets that underpin American society and serve as the backbone of the nation's economy, security, and health. [DHS]

1367

1368 **Criticality Reviews -** A determination of the ranking and priority of manufacturing system components, services, processes, and inputs in order to establish operational thresholds and recovery objectives.

1371

1372 **Critical Services -** The subset of mission essential services required to conduct manufacturing operations. Function or capability that is required to maintain health, safety, the environment and availability for the equipment under control. [62443]

1375

Cyber Risk - Risk of financial loss, operational disruption, or damage, from the failure of the digital technologies employed for informational and/or operational functions introduced to a manufacturing system via electronic means from the unauthorized access, use, disclosure, disruption, modification, or destruction of the manufacturing system.

1380 1381

Cybersecurity - The process of protecting information by preventing, detecting, and responding to attacks. [CSF]

1382 1383

Event - Any observable occurrence on a manufacturing system. Events can include cybersecurity changes that may have an impact on manufacturing operations (including mission, capabilities, or reputation). [CSF]

1387

Firmware - Software program or set of instructions programmed on the flash ROM of a hardware device. It provides the necessary instructions for how the device communicates with the other computer hardware. [Techterms.com]

1391

Framework - The Cybersecurity Framework developed for defining protection of critical infrastructure. It provides a common language for understanding, managing, and expressing

cybersecurity risk both internally and externally. Includes activities to achieve specific cybersecurity outcomes, and references examples of guidance to achieve those outcomes.

Function - Primary unit within the Cybersecurity Framework. Exhibits basic cybersecurity activities at their highest level.

Incident - An occurrence that actually or potentially jeopardizes the confidentiality, integrity, or availability of an information system or the information the system processes, stores, or transmits or that constitutes a violation or imminent threat of violation of security policies, security procedures, or acceptable use policies. [CSF]

Informative References - Specific sections of standards, guidelines, and practices common among critical infrastructure sectors that illustrate a method to achieve the outcomes associated with each Subcategory in the Cybersecurity Framework.

Manufacturing Operations - Activities concerning the facility operation, system processes, materials input/output, maintenance, supply and distribution, health, and safety, emergency response, human resources, security, information technology and other contributing measures to the manufacturing enterprise.

Network Access - any access across a network connection in lieu of local access (i.e., user being physically present at the device).

Operational technology - Hardware and software that detects or causes a change through the direct monitoring and/or control of physical devices, processes and events in the enterprise. [Gartner.com]

Programmable Logic Controller - A solid-state control system that has a user-programmable memory for storing instructions for the purpose of implementing specific functions such as I/O control, logic, timing, counting, three mode (PID) control, communication, arithmetic, and data and file processing. [800-82]

Profile - A representation of the outcomes that a particular system or organization has selected from the Framework Categories and Subcategories. [CSF]

Target Profile - the desired outcome or 'to be' state of cybersecurity implementation
 Current Profile - the 'as is' state of system cybersecurity

Protocol - A set of rules (i.e., formats and procedures) to implement and control some type of
 1432 association (e.g., communication) between systems. [800-82]

Remote Access - Access by users (or information systems) communicating external to an information system security perimeter. Network access is any access across a network connection in lieu of local access (i.e., user being physically present at the device). [800-53]

Resilience Requirements - The business-driven availability and reliability characteristics for the manufacturing system that specify recovery tolerances from disruptions and major incidents.

- Risk Assessment The process of identifying risks to agency operations (including mission, 1440
- functions, image, or reputation), agency assets, or individuals by determining the probability of 1441
- 1442 occurrence, the resulting impact, and additional security controls that would mitigate this impact.
- 1443 Part of risk management, synonymous with risk analysis. Incorporates threat and vulnerability
- 1444 analyses. [800-82]

1446 Risk Tolerance - The level of risk that the Manufacturer is willing to accept in pursuit of 1447 strategic goals and objectives. [800-53]

1448

1449 **Router** - A computer that is a gateway between two networks at OSI layer 3 and that relays and 1450 directs data packets through that inter-network. The most common form of router operates on IP 1451 packets. [800-82]

1452

Security Control - The management, operational, and technical controls (i.e., safeguards or 1453 1454 countermeasures) prescribed for a system to protect the confidentiality, integrity, and availability 1455 of the system, its components, processes, and data. [800-82]

1456

1457 **Subcategory** - The subdivision of a Category into specific outcomes of technical and/or 1458 management activities. Examples of Subcategories include "External information systems are catalogued," "Data-at-rest is protected," and "Notifications from detection systems are 1459 investigated." [CSF] 1460

1461

1462 **Supporting Services -** Providers of external system services to the manufacturer through a 1463 variety of consumer-producer relationships including but not limited to: joint ventures; business 1464 partnerships; outsourcing arrangements (i.e., through contracts, interagency agreements, lines of 1465 business arrangements); licensing agreements; and/or supply chain exchanges. Supporting 1466 services include, for example, Telecommunications, engineering services, power, water, 1467 software, tech support, and security. [800-53]

1468

1469 **Switch** - A device that channels incoming data from any of multiple input ports to the specific 1470 output port that will take the data toward its intended destination. [Whatis.com]

1471

1472 System Categorization - The characterization of a manufacturing system, its components, and 1473 operations, based on an assessment of the potential impact that a loss of availability, integrity, or 1474 confidentiality would have on organizational operations, organizational assets, or individuals.

1475 [FIPS 199]

- 1476 **Third-Party Relationships** - relationships with external entities. External entities may include,
- 1477 for example, service providers, vendors, supply-side partners, demand-side partners, alliances,
- 1478 consortiums, and investors, and may include both contractual and non-contractual parties.
- 1479 [DHS]
- 1480 Third-party Providers - Service providers, integrators, vendors, telecommunications, and
- 1481 infrastructure support that are external to the organization that operates the manufacturing system.
- 1482

- 1484 **Thresholds** - Values used to establish concrete decision points and operational control limits to
- 1485 trigger management action and response escalation.

Appendix C - References

1. Executive Order no. 13636, Improving Critical Infrastructure Cybersecurity, DCPD-201300091, February 12, 2013. https://www.govinfo.gov/app/details/FR-2013-02-19/2013-03915

> 2. National Institute of Standards and Technology (2014) Framework for Improving Critical Infrastructure Cybersecurity, Version 1.0. (National Institute of Standards and Technology, Gaithersburg, MD), February 12, 2014. https://doi.org/10.6028/NIST.CSWP.02122014

3. Stouffer KA, Lightman S, Pillitteri VY, Abrams M, Hahn A (2015) Guide to Industrial Control Systems (ICS) Security. (National Institute of Standards and Technology, Gaithersburg, MD), NIST Special Publication (SP) 800-82, Rev. 2. https://doi.org/10.6028/NIST.SP.800-82r2

4. Joint Task Force Transformation Initiative (2013) Security and Privacy Controls for Federal Information Systems and Organizations. (National Institute of Standards and Technology, Gaithersburg, MD), NIST Special Publication (SP) 800-53, Rev. 4, Includes updates as of January 22, 2015. https://doi.org/10.6028/NIST.SP.800-53r4

5. The International Society of Automation (2019) *ISA99, Industrial Automation and Control Systems Security*. Available at https://www.isa.org/isa99/.

6. National Cybersecurity & Communications Integration Center (NCCIC) - https://www.dhs.gov/national-cybersecurity-and-communications-integration-center.

7. U.S. Department of Homeland Security, National Cybersecurity and Communications Integration Center (NCCIC) (2019) *Cybersecurity and Infrastructure Security Agency -- Industrial Control Systems*. Available at https://ics-cert.us-cert.gov/.

8. Stouffer K, Zimmerman T, Tang CY, Lubell J, Cichonski J, McCarthy J (2017) Cybersecurity Framework Manufacturing Profile. (National Institute of Standards and Technology, Gaithersburg, MD), NIST Internal Report (NISTIR) 8183, Includes updates as of May 20, 2019. https://doi.org/10.6028/NIST.IR.8183

9. J. J. Downs and E. F. Vogel, A Plant-Wide Industrial Process Control Problem, Computers and Chemical Engineering, vol. 17, no. 3, pp. 245-255, 1993.

10. L. Ricker, Decentralized control of the Tennessee Eastman Challenge Process, Journal of Process Control, vol. 6, no. 4, pp. 205-221, 1996.

11. Zimmerman T (2017) Metrics and Key Performance Indicators for Robotic Cybersecurity
Performance Analysis. (National Institute of Standards and Technology, Gaithersburg,
MD), NIST Internal Report (NISTIR) 8177, Includes updates as of May 21, 2019.
https://doi.org/10.6028/NIST.IR.8177

1532	12. Tang CY (2017) Key Performance Indicators for Process Control System Cybersecurity
1533	Performance Analysis. (National Institute of Standards and Technology, Gaithersburg,
1534	MD), NIST Internal Report (NISTIR) 8188, 2017. https://doi.org/10.6028/NIST.IR.8188